Insider Adv, MI, 9/11-9/12 -14 to GOP, Mild Bias, Acceptable POLL BIAS CACLULATOR

	Party ID	Gender	Education	Region	Racial Demo
Bias Multiplier (Level of Bias Significance)	10	7	8	3	5
Bias by Cateogry	0	-14	0	0	0
OVERALL 2024 POLL BIAS (+ is Dem, - is GOP bias)	-14	SCALE>>>	MILD BIAS (0-50)	EXCESSIVE	SEVERE BIAS (100+)

Understanding the Overall Poll Bias Score – A perfect bias score as compared to the 2020 exit polls equals a 0 value. A positive score equals a Democratic bias. A negative score equals a Republican bias. The higher the value of the number, the worse the bias. I will adjust polls with this score in mind. Usually the adjustment is straightforward in that I can apply the proper party ID, gender ID, education ID to the party votes provided in the cross tabs. Sometimes pollsters hide the party ID, gender ID or education ID, but I have methods of inferring those. The calculators for inferring these party ID values can be found below. Regional bias usually can't be inferred, although if they provide how each region votes they can.

	Dem 2020 Exit Poll	GOP 2020 Exit Poll	De Po	m 2024	GOP 2024 Poll (Enter a negative number)	as
Party ID						
Values	3	88	38	34		34
Party ID Difference		-4	-4			
Party ID Bias Score (+ is Dem, - is GOP bias)						
	Female 2020 Exit Poll) Male 2020 Exit Poll	Fe Po	male 2024 II	Male 2024 Poll	
Gender ID Values	5	54	46	53		47

1

-1

Gender ID

Bias

Sheet1



College Degree or + 2024 Exit Poll
College No College College (Enter as a Degree or + Degree or + Degree or + negative 2020 Exit Poll 2020 Exit Poll 2024 Exit Poll number)


Education Values


Education Bias
Final Score (+ is Dem, - is GOP bias)

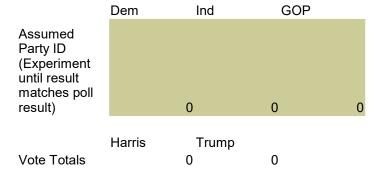
	Northeast 2020 Exit Poll	South 2020 Exit Poll	Midwest 202 Exit Poll	20 West 2020 Exit Poll	North- east 2024 Poll	 Midwest 2024 Poll	West 2024 Poll
Regional Values (national polls only)							
Regional Bias (National Polls Only)	0	_	0	0	0		
Regional Bias Score (+ is Dem, - is GOP bias)	0						

	White 2020 Exit Poll	Black 2020 Exit Poll	Asian 2020 Exit Poll	Latino 2020 Exit Poll	White 0 2024 E Poll	2 xit E	Black 2024 Exit Poll	Asian 2024 Exit Poll	Latino 2024 Exit Poll	0
Racial ID percentage	8	1 1:	2	1	3	80	12	1		2
Racial Polling Sample Bias	-	1 (0	0	-1					
Racial Bias Score (+ is GOP, - is Dem bias)	C									

PARTY ID CALULATOR







GENDER ID CALCULATOR

Gender ID	Women	Men		
based on Gender Vote	0	0		
	% Women for Harris	% Women for Trump		% Men for Trump
Gender Vote	C	0	0	0
Points earned	C	0	0	0

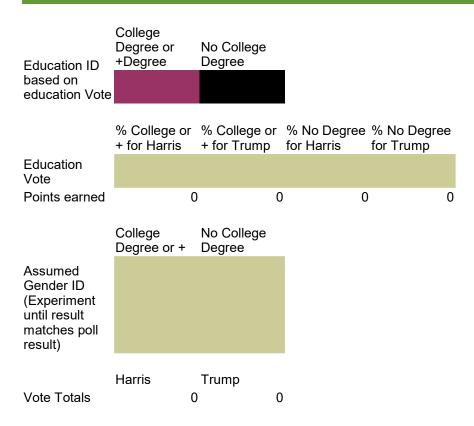
	vvomen	ivien	
Assumed Gender ID (Experiment until result matches poll result)	()	0

Sheet1

Harris Trump

Vote Totals 0 0

EDUCATION ID CALCULATOR



RACIAL DEMOS CALCULATOR

Racial ID based on Racial Vote White Black Latino Asian 0 0 0 % % Latino % Asian Asian % White for % White for % Black for % Black for % Latino for for for Racial Vote Harris Trump Harris Trump for Harris Trump Harris Trump Points earned 0 0 0 0 0 0 0 0

Sheet1

Assumed				
Racial ID	White	Black	Latino	Asian

Vote Totals