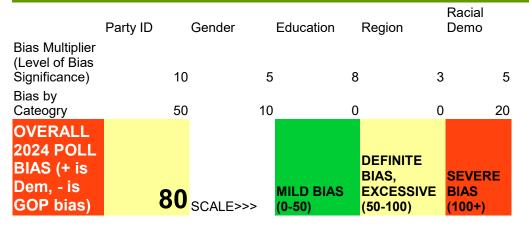

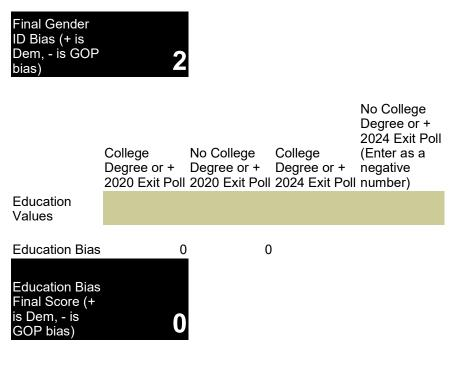
Insider Adv, WI, 9/11-9/12 80 to Dems, Definite Excessive Bias POLL BIAS CACLULATOR



Understanding the Overall Poll Bias Score – A perfect bias score as compared to the 2020 exit polls equals a 0 value. A positive score equals a Democratic bias. A negative score equals a Republican bias. The higher the value of the number, the worse the bias. I will adjust polls with this score in mind. Usually the adjustment is straightforward in that I can apply the proper party ID, gender ID, education ID to the party votes provided in the cross tabs. Sometimes pollsters hide the party ID, gender ID or education ID, but I have methods of inferring those. The calculators for inferring these party ID values can be found below. Regional bias usually can't be inferred, although if they provide how each region votes they can.

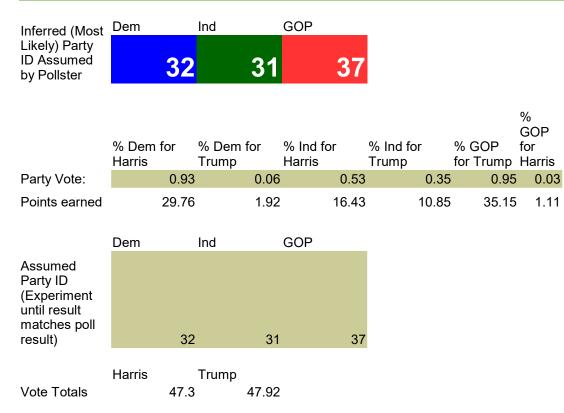




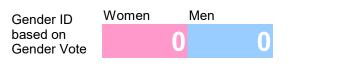
	Northeast 2020 Exit Poll	South 2020 Exit Poll	Midwest 202 Exit Poll	20 West 2020 Exit Poll	North- east 2024 Poll	South 2024 Poll	Midwest 2024 Poll	West 2024 Poll
Regional Values (national polls only)								
Regional Bias (National Polls Only)	C	I	0	0	0			
Regional Bias Score (+ is Dem, - is GOP bias)	0							

	White 2020 Exit Poll	Black 2020 Exit Poll	Asian 2020 Exit Poll	Latino 2020 Exit Poll) White 2024 F		Black 2024 Poll	Asian 2024 Poll	Latin 2024 Poll	
Racial ID percentage	8	6	6	1	4	84	10)	1	2
Racial Polling Sample Bias	-:	2	4	0	-2					
Racial Bias Score (+ is Dem, - is GOP bias)	L									

PARTY ID CALULATOR



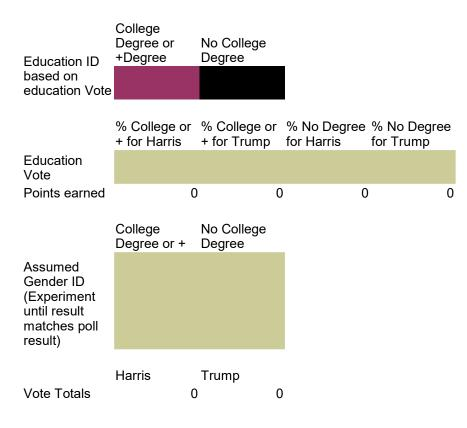
GENDER ID CALCULATOR



	% Women Harris	for % Women Trump	for % Men for Harris	% Men for Trump	
Gender Vote		0	0	0	0
Points earned		0	0	0	0
	Women	Men			
Assumed Gender ID (Experiment until result matches poll result)		0	0		

	Harris	Trump	
Vote Totals		0	0

EDUCATION ID CALCULATOR



RACIAL DEMOS CALCULATOR

Racial ID based on Racial Vote	White	Black	Latino	Asian				
	86	6	4	. 1				
						%		%
							% Asian	
	% White for	% White for	% Black for	% Black for	% Latino	for	for	for
Racial Vote	Harris	Trump	Harris	Trump	for Harris	Trump	Harris	Trump
	0.47	7 0.49	0.74	4 0.21	0.51	0.49	0.31	0.53
Points earned	40.42	2 42.14	4.44	4 1.26	6 2.04	1.96	0.31	0.53

Assumed Racial ID	White	Black	Latino	Asian	
		86	6	4	1
Vote Totals	Harris	Trump			
		47.21	45.89		