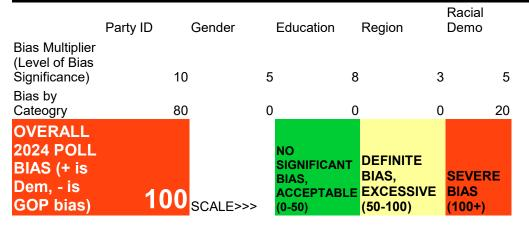

Sheet1

Trafalgar, AZ, 9/11-9/12 100, Severe Bias POLL BIAS CACLULATOR



Understanding the Overall Poll Bias Score – A perfect bias score as compared to the 2020 exit polls equals a 0 value. A positive score equals a Democratic bias. A negative score equals a Republican bias. The higher the value of the number, the worse the bias. I will adjust polls with this score in mind. Usually the adjustment is straightforward in that I can apply the proper party ID, gender ID, education ID to the party votes provided in the cross tabs. Sometimes pollsters hide the party ID, gender ID or education ID, but I have methods of inferring those. The calculators for inferring these party ID values can be found below. Regional bias usually can't be inferred, although if they provide how each region votes they can.



Sheet1

	•	•	College Degree or + I 2024 Exit Poll	Degree or +
Education				
Values	C) ()	
Education Bias	C) ()	
Education Bias Final Score (+ is Dem, - is GOP bias)	0			

	Northeast 2020 Exit Poll	South 2020 Exit Poll	Midwest 202 Exit Poll	20 West 2020 Exit Poll	North- east 2024 Poll	South 2024 Poll	Midwest 2024 Poll	West 2024 Poll
Regional Values (national polls only)								
Regional Bias (National Polls Only)	C)	0	0	0			
Regional Bias Score (+ is Dem, - is GOP bias)	0							

	White 2020 Exit Poll	Black 2020 Exit Poll	Asian 2020 Exit Poll	Latino 202 Exit Poll	20	White 2024 Exit Poll	Black 2024 Exit Poll		Lati 202 Exit II Poll	2 4 t
Racial ID percentage	7.	4	2	2	19	97	'1	3	2	19
Racial Polling Sample Bias	-:	3	1	0	(D				
Racial Bias Score (+ is Dem, - is GOP bias)										

PARTY ID CALULATOR

Ind

Inferred (Most Dem

GOP

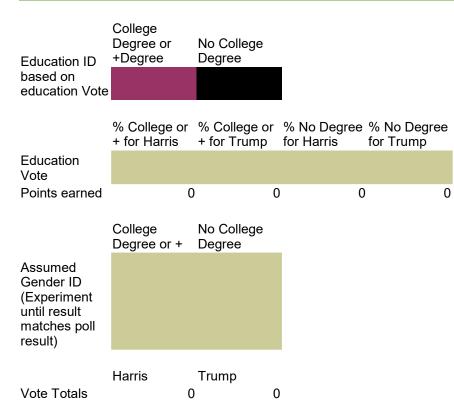
						Sheet	1			
Likely) Party ID Assumed by Pollster		31		33		36				
5 / 1/ /	% Dem Harris		% Dem Trump		% Ind f Harris		% Ind fc Trump		% GOP for Trump	
Party Vote:		0.95		0.03		0.38		0.44	0.93	0.055
Points earned		29.45		0.93	5	12.54		14.52	33.48	1.98
	Dem		Ind		GOP					
Assumed Party ID (Experiment until result matches poll result)		31		33	6	36				
Vote Totals	Harris	43.97	Trump	48.93	5					

GENDER ID CALCULATOR




Sheet1

EDUCATION ID CALCULATOR



RACIAL DEMOS CALCULATOR



Vote Totals