Washington Post, PA, 9/12-9/16 Bias score 53 toward Dems. Definite and excessive bias, will adjust.

POLL BIAS CACLULATOR

Bias Multiplier (Level of Bias	Party ID	Gender	Education	Region	` .	Age Demo
Significance)	10	7	8	3	6	5
Bias by Cateogry	30	-7	() (0	30
OVERALL 2024 POLL BIAS (+ is Dem, - is GOP bias)		SCALE>>>	MILD BIAS (0-50)	DEFINITE BIAS, EXCESSIVE (50-100)	SEVE RE BIAS (100+)	

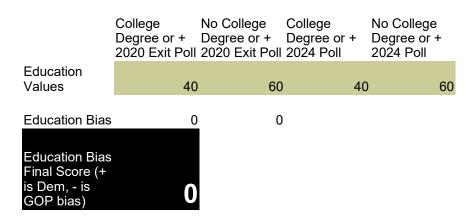
Understanding the Overall Poll Bias Score – A perfect bias score as compared to the 2020 exit polls equals a 0 value. A positive score equals a Democratic bias. A negative score equals a Republican bias. The higher the value of the number, the worse the bias. I will adjust polls with this score in mind. Usually the adjustment is straightforward in that I can apply the proper party ID, gender ID, education ID to the party votes provided in the cross tabs. Sometimes pollsters hide the party ID, gender ID or education ID, but I have methods of inferring those. The calculators for inferring these party ID values can be found below. Regional bias usually can't be inferred, although if they provide how each region votes they can.

	Dem 2020 Exit Poll		GOP 2020 Exit Poll		Dem 2024 Poll		GOP 2024 Poll	
Party ID Values		40		41		44		42
Party ID Difference		4		1				
Party ID Bias Score (+ is Dem, - is GOP bias)		3						

	Female 2020 Exit Poll	Male 2020 Exit Poll		Female 2024 Poll	Male 2024 Poll	
Gender ID Values	53	}	47	52		47
Gender ID Bias	-1		0			

Sheet1






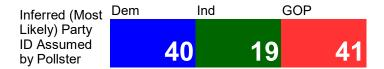
	Northeast 2020 Exit Poll	South 2020 Exit Poll	Midwest 202 Exit Poll	0 West 2020 Exit Poll	North- east 2024 Poll	South 2024 Poll	Midwest 2024 Poll	West 2024 Poll
Regional Values (national polls only)								
Regional Bias (National Polls Only)	0	1	0	0	0			
Regional Bias Score (+ is Dem, - is GOP bias)	0							

	White 2020 Exit Poll	Black 2020 Exit Poll	Asian 2020 Exit Poll	Latino 2020 Exit Poll	Whit 2024 Exit Poll			Latin o 2024 Exit I Poll
Racial ID percentage	81		11	0	5	81	10	2 4
Racial Polling Sample Bias	C)	-1	2	-1			





PARTY ID CALULATOR



	% Dem for Harris	% Dem for Trump	% Ind for Harris	% Ind for Trump		% GOP for Trump	% GOP for Harris
Party Vote:	0.92	0.07	0.4	6	0.45	0.9	0.07
Points earned	36.8	2.8	8.7	' 4	8.55	36.9	2.87

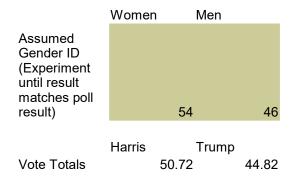
	Dem	Ind	GOP	
Assumed Party ID (Experiment until result matches poll result)		40	19	41
Vote Totals	Harris	Trump 48.41	48.25	

GENDER ID CALCULATOR

Gender ID	Women	Men	
based on		5.4	16
Gender Vote	-	94	40

Sheet1

	% Women for	% Men for	% Men for	
	Harris	Trump	Harris	Trump
Gender Vote	0.59	0.37	0.41	0.54
Points earned	31.86	19.98	18.86	24.84



EDUCATION ID CALCULATOR TO DETERMINE ADJUSTED POLL RESULT

Education ID based on	College Degree or +Degree	No College Degree	Ī					
education Vote								
					Inferre d	Inferre d	Inferred	Inferr ed
	% White College or + for Harris	% White College or + for Trump	% White No Degree for Harris	% White No Degree for Trump	e or + for	White Colleg e or + for	% Non- White No Degree for Harris	% Non- Whit e No Degr ee for Trum p
Education Vote	0.58	0.41	0.4	0.59	0.7	0.23	0.67	0.2
Points earned	20.88							
	White College Degree or +	White No College Degree	Non-White College Degree or +	Non-White No Degree				



Assumed Education ID (Experiment until result matches poll result) 36 45 4 14

Harris Trump

Vote Totals 51.06 45.03

RACIAL DEMOS CALCULATOR

Racial ID based on

Racial Vote White Black Latino Asian

86 14 0 0

% % % Asian Latino Latino % Asian for % White for % White for % Black for % Black for for for for Trum Trump Racial Vote Harris Trump Harris Harris Trump Harris р 0.51 0 0 0.47 0.78 0.11 0 Points earned 40.42 43.86 10.92 1.54 0 0 0 0

Assumed

Age ID

Racial ID White Black Latino Asian 86 14 0 0

Vote Totals Harris Trump

51.34 45.4

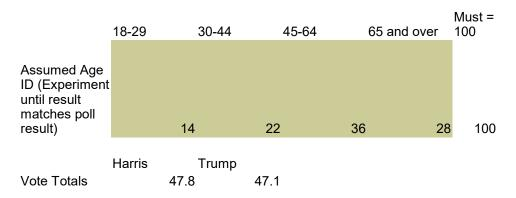
AGE ID CALCULATOR

18-29 30-44 45-64 65 and over **14 22 36 28**

2020 Exit Poll 2020 Exit Poll 2020 Exit Poll 2020 Exit Poll 2024 Poll 2024 Poll 2024 Poll 2024 F

% 65+ % 45- % 45-% 65+ for % 18-29 for % 30-44 for % 18-29 for % 30-44 for 64 for 64 for for Trum Harris Trump Harris Trump Harris Trump Harris р Age Vote 0.53 0.43 0.45 0.46 0.45 0.51 0.51 0.45 Points earned 7.42 6.02 9.9 10.12 16.2 18.36 14.28 12.6

Sheet1




AGE ID CALCULATOR

18-29 30-44 45-64 65 and over
Age ID 13 23 37 28

2020 Exit Poll 2020 Exit Poll 2020 Exit Poll 2020 Exit Poll 2024 Poll 2024 Poll 2024 Poll 2024 F

								%
								65+
					% 45-	% 45-	% 65+	for
	% 18-29 for	% 18-29 for	% 30-44 for	% 30-44 for	64 for	64 for	for	Trum
	Harris	Trump	Harris	Trump	Harris	Trump	Harris	p
Age Vote	0.531	0.421	0.531	0.421	0.465	0.523	0.496	0.5
Points earned	6.903	5.473	12.213	9.683	17.205	19.351	13.888	14



Harris Trump
Vote Totals 50.209 48.507

oll

oll