Rasmussen, National, 9/12-9/18 45, No Significant Bias, Acceptable

POLL BIAS CACLULATOR

OVERALL 2024 POLL BIAS (+ is Dem, - is GOP bias)	45		SIGNII ICAN		SEVERE BIAS (100+)	
Bias by Cateogry	10	10	40	0	-15	0
Bias Multiplier (Level of Bias Significance)	10	5	5	3	5	5
	Party ID	Gender	Education	Region	Racial Demo	Age

Understanding the Overall Poll Bias Score – A perfect bias score as compared to the 2020 exit polls equals a 0 value. A positive score equals a Democratic bias. A negative score equals a Republican bias. The higher the value of the number, the worse the bias. I will adjust polls with this score in mind. Usually the adjustment is straightforward in that I can apply the proper party ID, gender ID, education ID to the party votes provided in the cross tabs. Sometimes pollsters hide the party ID, gender ID or education ID, but I have methods of inferring those. The calculators for inferring these party ID values can be found below. Regional bias usually can't be inferred, although if they provide how each region votes they can.

	Dem 2020 Exit Poll	GOP 2020 Exit Poll		Dem 2024 Poll		GOP 2024 Poll	
Party ID Values	37	,	36	;	35	j	33
Party ID Difference	-2	<u> </u>	-3				
Party ID Bias Score (+ is Dem, - is GOP bias)	1						
	Female 2020	Male 2020		Female 202	24	Male 2024	

	Female 2020 Exit Poll	Male 2020 Exit Poll		Female 2024 Poll	Male 2024 Poll	
Gender ID Values	52		48	53	3	47
Gender ID Bias	1		-1			
Final Gender ID Bias (+ is Dem, - is GOP bias)	2					

Sheet1

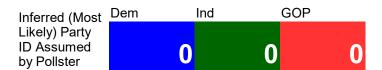
	•	•	College Degree or + 2024 Exit Poll	•
Education				
Values	41	59	45	55
E B.	4	4		
Education Bias	4	-4 I		
Education Bias Final Score (+ is Dem, - is GOP bias)	8			


	Northeast	South 2020	Midwest 202	20 West 2020	North- east 2024	South 2024	Midwest 2024	West 2024
	2020 Exit Poll	Exit Poll	Exit Poll	Exit Poll	Poll	Poll	Poll	Poll
Regional Values (national polls only)								
Regional Bias (National Polls Only)	C)	0	0	0			
Regional Bias Score (+ is Dem, - is GOP bias)	0							

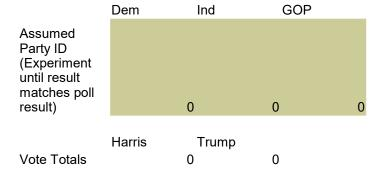
	White 2020 Exit Poll	Black 2020 Exit Poll	Other		White 2024 Ex Poll	Bla 202 kit Exi Pol	24 t	er	
Racial ID percentage	6	7	13	21	0	68	13	19	0
Racial Polling Sample Bias		1	0	-2	0				
Racial Bias Score (+ is Dem, - is GOP bias)	-3	3							

						30-44	45-64	
	18-29 Exit	30-44 Exit	45-64 Exit		18-29	2024	2024	65+
	Poll	Poll	Poll	65+ Exit Poll	2024 Poll	Poll	Poll	Poll
Age ID								
Age Bias		0	0	0	0			

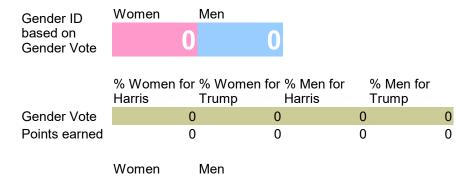
PARTY ID CALULATOR



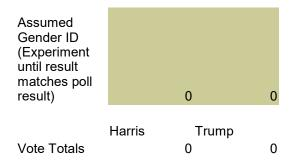




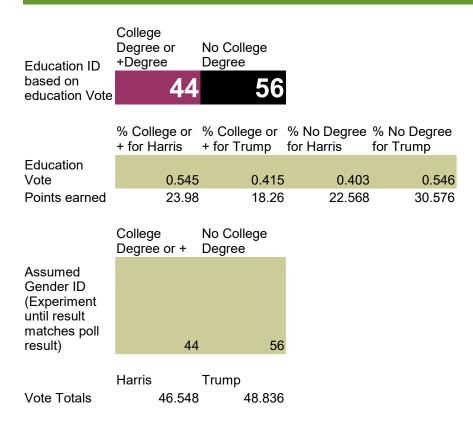
GENDER ID CALCULATOR



Sheet1



EDUCATION ID CALCULATOR



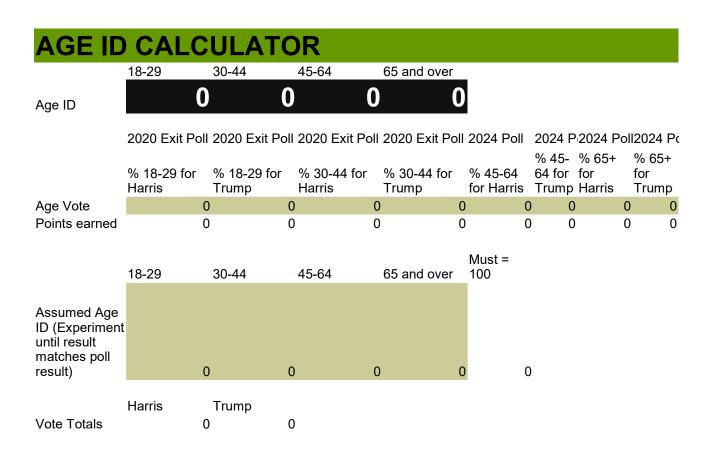
RACIAL DEMOS CALCULATOR

Racial ID based on Racial Vote White Black Latino Asian

Sheet1

Racial Vote	% White for Harris	% White for Trump	% Black for Harris	% Black for Trump	% Latino for Harris	for	% Asian for Harris	% Asian for Trump
Points earned		0	0	0	0 (O C) (0 0
Assumed Racial ID	White	Black	Latino	Asian				

Vote Totals



llc