Marist, WI, 9/12-9/17 20 bias to Dem, Mild Bias, Included

POLL BIAS CACLULATOR

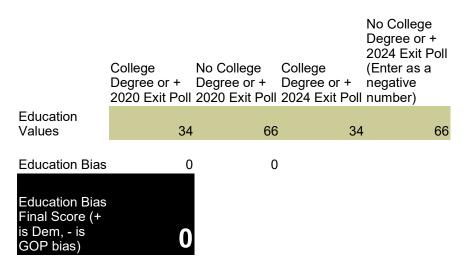
	Party ID	Gender	Education	Region	Racial Demo	Age
Bias Multiplier (Level of Bias Significance)	10) 5	6	3	5	5
Bias by Cateogry	50		0	0	-10	0
OVERALL 2024 POLL BIAS (+ is Dem, - is GOP bias)	20	SCALE>>>	MILD BIAS (0-50)	,	SEVERE BIAS (100+)	

Understanding the Overall Poll Bias Score – A perfect bias score as compared to the 2020 exit polls equals a 0 value. A positive score equals a Democratic bias. A negative score equals a Republican bias. The higher the value of the number, the worse the bias. I will adjust polls with this score in mind. Usually the adjustment is straightforward in that I can apply the proper party ID, gender ID, education ID to the party votes provided in the cross tabs. Sometimes pollsters hide the party ID, gender ID or education ID, but I have methods of inferring those. The calculators for inferring these party ID values can be found below. Regional bias usually can't be inferred, although if they provide how each region votes they can.

	Dem 2020 Exit Poll	GOP Exit P		Dem 2024 Poll	GOP 2024 Poll (Enter a a negative number)	as
Party ID Values		32	37	35		35
Party ID Difference		3	-2			
Party ID Bias Score (+ is Dem, - is GOP bias)		5				

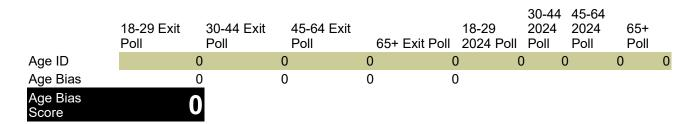
	Female 2020 Exit Poll	Male 2020 Exit Poll		emale 2024	Male 2024 Poll (Enter a negative number)	as
Gender ID Values	50)	50	48		52
Gender ID Bias	-2	2	2			



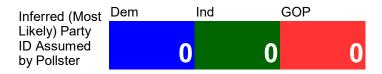



	Northeast 2020 Exit Poll	South 2020 Exit Poll	Midwest 202 Exit Poll	20 West 2020 Exit Poll	North- east 2024 Poll	South 2024 Poll	Midwest 2024 Poll	West 2024 Poll
Regional Values (national polls only)								
Regional Bias (National Polls Only)	C)	0	0	0			
Regional Bias Score (+ is Dem, - is GOP bias)	0							

	White 2020 Exit Poll	Black 2020 Exit Poll	Asian 2020 Exit Poll	Latino 2020 Exit Poll	White 2024 P	20)24	Asian 2024 Poll	Latin 2024 Poll	
Racial ID percentage	80	6	6	1	4	86	4		1	4
Racial Polling Sample Bias		0	-2	0	0					
Racial Bias Score (+ is Dem, - is GOP bias)	-2	2								



PARTY ID CALULATOR

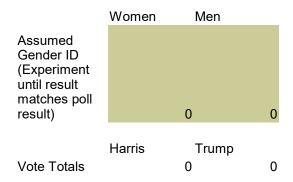




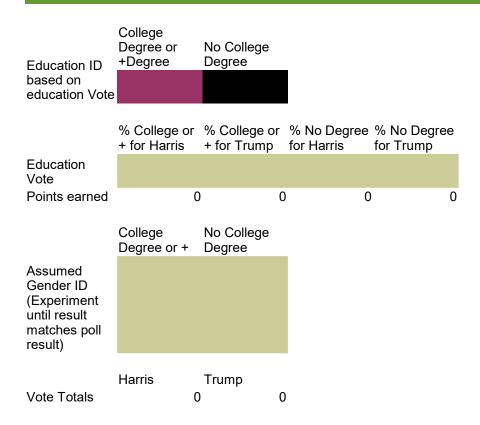
	Dem	Ind	GOP	
Assumed Party ID (Experiment until result matches poll result)		0	0	0
Vote Totals	Harris	Trump 0	0	

GENDER ID CALCULATOR

Gender ID based on Gender Vote	Women	Men	0		
	% Women for Harris	r % Women t Trump	for % Men for Harris	% Men for Trump	
Gender Vote	()	0	0	0
Points earned	()	0	0	0



EDUCATION ID CALCULATOR



RACIAL DEMOS CALCULATOR

Racial ID based on Racial Vote White Black Latino Asian 86 6

Racial Vote	% Whit Harris		White for	· % Blacl Harris	k for	% Black Trump	for	% Latino for Harris	% Latino for Trump	% Asian for Harris	% Asian for Trump
		0.47	0.	49	0.74		0.21	0.51	0.49	0.31	0.53
Points earned		40.42	42.	14	4.44		1.26	2.04	1.96	0.31	0.53
Assumed Racial ID	White	Bl	ack	Latino		Asian					
		86		6	4		1				
Vote Totals	Harris	Tr 47.21	ump 45.	89							

AGE ID CALCULATOR 18-29 30-44 45-64 65 and over 0 0 0 Age ID 2020 Exit Poll 2020 Exit Poll 2020 Exit Poll 2020 Exit Poll 2024 P % 45- % 65+ % 65+ 64 for for % 18-29 for % 18-29 for % 30-44 for % 30-44 for % 45-64 for Harris Trump Harris Trump for Harris Trump Harris Trump Age Vote 0 0 0 0 0 Points earned 0 0 0 0 0 0 0 0 Must = 18-29 30-44 45-64 65 and over 100 Assumed Age ID (Experiment until result matches poll 0 result) 0 0 0 Harris Trump 0 Vote Totals 0

ااد