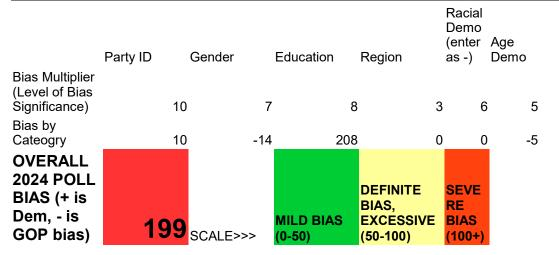
Rasmussen Reports, PA, 9/19-9/22 Bias Score 199, Severe Bias toward Dems, will adjust

POLL BIAS CACLULATOR



Understanding the Overall Poll Bias Score – A perfect bias score as compared to the 2020 exit polls equals a 0 value. A positive score equals a Democratic bias. A negative score equals a Republican bias. The higher the value of the number, the worse the bias. I will adjust polls with this score in mind. Usually the adjustment is straightforward in that I can apply the proper party ID, gender ID, education ID to the party votes provided in the cross tabs. Sometimes pollsters hide the party ID, gender ID or education ID, but I have methods of inferring those. The calculators for inferring these party ID values can be found below. Regional bias usually can't be inferred, although if they provide how each region votes they can.

	Dem 2020 Exit Poll	GOP 2020 Exit Poll	De Pol	m 2024 II	GOP 2024 Poll	
Party ID Values	4()	41	43	•	43
Party ID Difference	:	3	2			
Party ID Bias Score (+ is Dem, - is GOP bias)	1					
	Female 2020 Exit Poll	Male 2020 Exit Poll	Fer Pol		Male 2024 Poll	
Gender ID Values	53	3	47	52		48
Gender ID Bias	-*	1	1			

Final Gender ID Bias (+ is Dem, - is GOP bias)

		No College Degree or + 2020 Exit Poll		No College Degree or + 2024 Poll
Education				
Values	40	60	53	s 47
Education Bias	13	-13		
Education Bias Final Score (+ is Dem, - is				
GOP bias)	26			

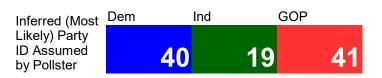
	Northeast 2020 Exit Poll	South 2020 Exit Poll	Midwest 202 Exit Poll	20 West 2020 Exit Poll	North- east 2024 Poll	South 2024 Poll	Midwest 2024 Poll	West 2024 Poll
Regional Values (national polls only)								
Regional Bias (National Polls Only)	C) 1	0	0	0			
Regional Bias Score (+ is Dem, - is GOP bias)	0							

	White 2020 Exit Poll	Black 2020 Exit Poll	Asian 2020 Exit Poll	Latino 2020 Exit Poll	Whit 2024) Exit Poll				Latin o 2024 Exit Poll
Racial ID percentage	8	1	11	0	8	81	11	0	8
Racial Polling Sample Bias		0	0	0	0				

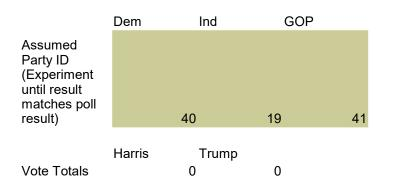
Racial Bias	
Score (+ is	
Dem, - is GOP	ſ
bias)	L

	18-29 Exit Poll	30-44 Exit Poll	45-64 Poll	1 Exit	65+ Exi	t Poll	18-29 2024 Poll	30-44 2024 Poll		65 Pe	
Age ID	1	3	23	37		28	15	5	27	34	24
Age Bias		2	4	-3		-4					
Age Bias Score	-										

PARTY ID CALULATOR

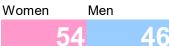


	% Dem for Harris	% Dem for Trump	% Ind for Harris	% Ind for Trump	% GO for Tru	P % for mp Ha	
Party Vote:		0	0	0	0	0	0
Points earned		0	0	0	0	0	0



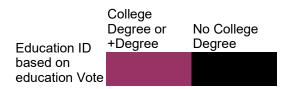
GENDER ID CALCULATOR

Gender ID based on Gender Vote



Sheet1 % Women for % Women for % Men for % Men for Harris Harris Trump Trump Gender Vote 0 0 0 0 Points earned 0 0 0 0 Women Men Assumed Gender ID (Experiment until result matches poll result) 54 46 Harris Trump 0 Vote Totals 0

EDUCATION ID CALCULATOR TO DETERMINE ADJUSTED POLL RESULT

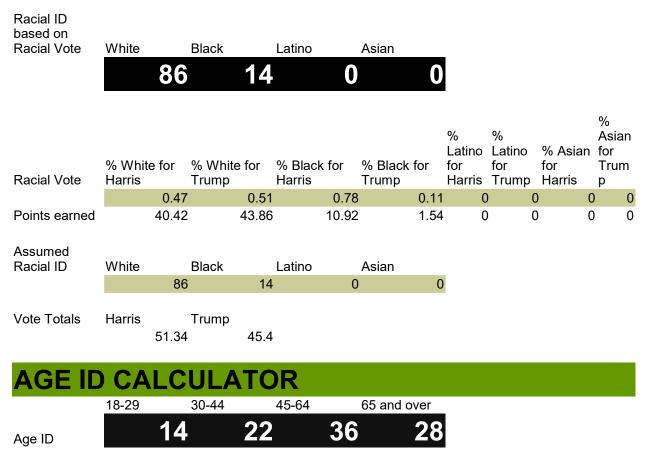


	% White College or + for Harris	% White College or + for Trump	% White No Degree for Harris	% White No Degree for Trump	
Education Vote	0.	5 0.4	17 0.46	6 0.5	
Points earned	2				
	White College Degree or +	White No College Degree			
Assumed Education ID (Experiment until result matches poll result)	4	0 6	60		
Vote Totals	Harris 47.	Trump 6 48	.8		

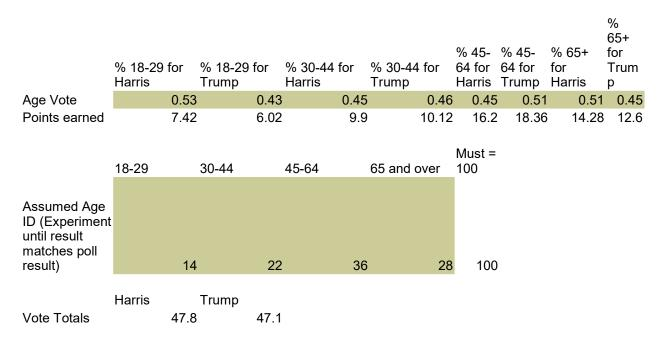
no coll Harris- Coll + Harris Trump Trump 46-50 50-47 555 647 254-277 321-302

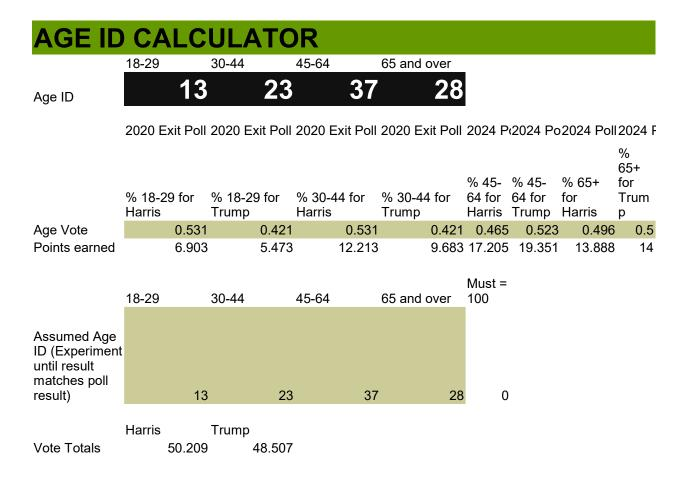
No diploma hs diploma some coll coll grad deg 55-37 47-50 44-54 50-46 49-49 37 312 199 388 254 20-14 147-156 87-107 197-178 124-124

RACIAL DEMOS CALCULATOR



2020 Exit Poll 2020 Exit Poll 2020 Exit Poll 2020 Exit Poll 2024 Pc2024 Poll2024 F





			arris- Coll + Ha	arris	
		Trump	Trump		
		46-50	50-47		
			555	647	
		054 077	204 202		
		254-277	321-302		
No diploma	hs diploma	some coll	coll	grad deg	
55-37	47-50	44-54	50-46	49-49	
37	7 31	റ	199	388	254
20-14	7 31 147-156	2 87-107	199 197-178		204

oll