Rasmussen, National, 9/19-25 Poll Bias Score, 0 no bias, included

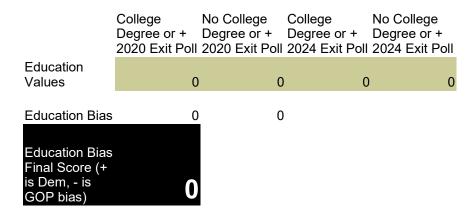
POLL BIAS CACLULATOR

OVERALL 2024 POLL BIAS (+ is Dem, - is GOP bias)	0	SCALE>>>	NO SIGNIFICANT BIAS,	DEFINITE BIAS, EXCESSIVE (50-100)	SEVERI BIAS (100+)		-33
Bias by Cateogry	20	1	0 () ()	15	-35
Bias Multiplier (Level of Bias Significance)	10)	5 8	3 :	5	5	5
	Party ID	Gender	Education	Region	Racial Demo	Å	Age

Understanding the Overall Poll Bias Score – A perfect bias score as compared to the 2020 exit polls equals a 0 value. A positive score equals a Democratic bias. A negative score equals a Republican bias. The higher the value of the number, the worse the bias. I will adjust polls with this score in mind. Usually the adjustment is straightforward in that I can apply the proper party ID, gender ID, education ID to the party votes provided in the cross tabs. Sometimes pollsters hide the party ID, gender ID or education ID, but I have methods of inferring those. The calculators for inferring these party ID values can be found below. Regional bias usually can't be inferred, although if they provide how each region votes they can.

	Dem 2020 Exit Poll	GOP 2020 Exit Poll		Dem 2024 Poll		GOP 2024 Poll	
Party ID Values	3	7	37		35	5	33
Party ID Difference	- :	2	-4				
Party ID Bias Score (+ is Dem, - is GOP bias)	2	2					
	Female 2020	Male 2020		Female 20	24	Male 2024	


	Female 2020 Exit Poll	Male 2020 Exit Poll		Female 2024 Poll	Male 2024 Poll	
Gender ID Values	52	2	48	52	2	48
Gender ID Bias	C)	0			
Final Gender ID Bias (+ is Dem, - is GOP bias)	0					



	Northeast 2020 Exit Poll	South 2020 Exit Poll	Midwest 20 Exit Poll	020 West 2020 Exit Poll	North- east 2024 Poll	South 2024 Poll	Midwest 2024 Poll	West 2024 Poll	
Regional Values (national polls only)	C)	0	0	0	0 (0 0)	0
Regional Bias (National Polls Only)	C)	0	0	0				
Regional Bias Score (+ is Dem, - is GOP bias)	0								

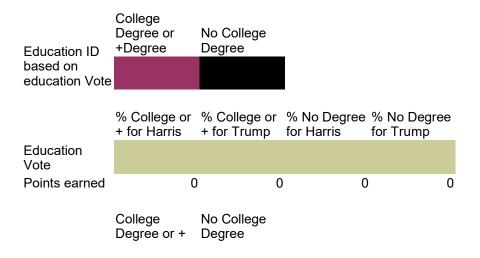
	White 2020 Exit Poll	Black 2020 Exit Poll	other		White 2024 E Poll	2 xit E	slack 024 Exit Poll othe	er	
Racial ID percentage	6	7	13	17	0	67	13	20	0
Racial Polling Sample Bias		0	0	3	0				
Racial Bias Score (+ is Dem, - is GOP bias)	3	3							

	18-29 Exit Poll	30-44 Exit Poll	45-64 Exit Poll	65+ Exit	: Poll	18-29 2024 Poll	30-44 2024 Poll	45-64 2024 Poll	
Age ID		0	0	0	0	0	0	0	0
Age Bias		0	0	0	0				_



	18-34 Exit Poll	34-44 Exit Poll	45-54 Exit Poll	54-64 Exit Poll	65+ Exit Poll	18-34 Exit Poll	4 34-44 Exit Po	45- Exit II Poll	į
Age ID		0	0	0	0	0	0	0	0
Age Bias		0	0	0	0	0			
Age Bias Score		0							
Points earned		0	0	0	0				
	18-39 Exit Poll	40-64 Exit Poll	65+ Exit P			18-39 Exit Poll	40-64 Exit Po		:
Age ID		33	46	22	0		29	46	25
Age Bias		-4	0	3	0	0			
Age Bias Score		7							
Points earned		-0	0	0	0				
Assumed Gender ID (Experiment until result matches poll result)		52	48						
•									
Vote Totals	Harris	Trump 0	0						

EDUCATION ID CALCULATOR



Assumed Gender ID (Experiment until result matches poll result)



Harris Trump

Vote Totals 0 0

RACIAL DEMOS CALCULATOR

Racial ID based on Racial Vote

White Black Latino Asian 70 13 13 4

% Latino % Asian Asian % White for % White for % Black for % Black for % Latino for for for for Harris Trump Harris Racial Vote Harris Trump Harris Trump Trump 0.45 0.53 0.89 0.09 0.58 0.41 0.45 0.5 Points earned 31.5 37.1 11.57 1.17 7.54 5.33 1.8 2

Assumed Racial ID

White Black Latino Asian
70 13 13 4

Harris Trump

Vote Totals 52.41 45.6

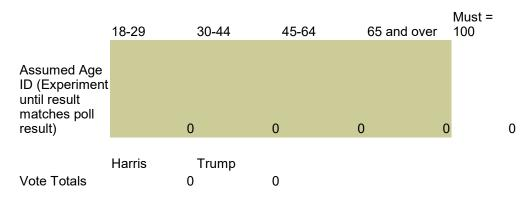
AGE ID CALCULATOR

Age ID 18-29 30-44 45-64 65 and over 0 0 0

2020 Exit Poll 2020 Exit Poll 2020 Exit Poll 2020 Exit Poll 2024 P

% 45- % 65+ % 65+ % 30-44 for % 18-29 for % 18-29 for % 30-44 for % 45-64 64 for for for Harris Trump Harris Trump for Harris Trump Harris Trump Age Vote 0 0 0 0 0 0 0 0 Points earned 0 0 0 0 0 0 0 0





REGIONAL DEMOS CALCULATOR

Regional ID based on Regional Vote	White	Black	Latino		Asian					
	21	22	2	34		22				
							l			
								% South	% West	% West
	% NE for	% NE for	% MW fo		% MW	for	% South	for	for	for
Regional Vote	Harris	Trump	Harris		Trump		for Harris	Trump	Harris	Trump
	0.5	4 0.4	2	0.43		0.52	0.43	0.52	0.52	0.41
Points earned	11.3	4 8.8	2	9.46		11.44	14.62	17.68	11.44	9.02
Assumed										
Racial ID	NE	Midwest	South		West					
	2	1 2	2	34		22	99)		
	Harris	Trump								
Vote Totals	46.8	6 46.9	6							

65+ Poll

0

n/a 0

n/a 0

n/a 0

65+ 2024 poll 0

50-64 Exit Poll

54-64 Exit Poll 65+ Exit Poll 0 0

0 0

llc