Emerson, AZ,10/5-10/8 -25, insignificant bias, will adjust

POLL BIAS CACLULATOR

OVERALL 2024 POLL BIAS (+ is Dem, - is GOP bias)	-25		NO SIGNIFICANT BIAS, ACCEPTABLE (0-50)	EXCESSIVE	SEVERE BIAS (100+)	
Bias by Cateogry	10	0	-50	0	15	0
Bias Multiplier (Level of Bias Significance)	10	5	5	3	5	5
	Party ID	Gender	Education	Region	Racial Demo	Age

Understanding the Overall Poll Bias Score – A perfect bias score as compared to the 2020 exit polls equals a 0 value. A positive score equals a Democratic bias. A negative score equals a Republican bias. The higher the value of the number, the worse the bias. I will adjust polls with this score in mind. Usually the adjustment is straightforward in that I can apply the proper party ID, gender ID, education ID to the party votes provided in the cross tabs. Sometimes pollsters hide the party ID, gender ID or education ID, but I have methods of inferring those. The calculators for inferring these party ID values can be found below. Regional bias usually can't be inferred, although if they provide how each region votes they can.

	Dem 2020 Exit Poll	GOP 2020 Exit Poll		Dem 2024 Poll		GOP 2024 Poll		Ind 2024 Poll
Party ID Values	3.	1	36		30		34	39
Party ID Difference		<u>1</u>	-2					
Party ID Bias Score (+ is Dem, - is GOP bias)	1							


	Female 2020 Exit Poll	Male 2020 Exit Poll	Female 20 Poll	24 Male 2024 Poll	
Gender ID Values	52		48	52	48
Gender ID Bias	0)	0		



		No College Degree or + 2020 Exit Poll		No College Degree or + 2024 Poll
Education				
Values	41	59	36	64
Education Bias	-5	5		
Education Bias Final Score (+				
is Dem, - is GOP bias)	-10			


	Northeast 2020 Exit Poll	South 2020 Exit Poll	Midwest 202 Exit Poll	20 West 2020 Exit Poll	North- east 2024 Poll	 Midwest 2024 Poll	West 2024 Poll
Regional Values (national polls only)							
Regional Bias (National Polls Only)	0	<u>.</u>	0	0	0		
Regional Bias Score (+ is Dem, - is GOP bias)	0						

	White 2020 Exit Poll	Black 2020 Exit Poll	Latino	Asian	other	Wh 202 Exi Pol	24 Black t 2024	Poll latin	10
Racial ID percentage	7.	4	2	19	2	4	71	2	19
Racial Polling Sample Bias		3	0	0	0	1			
Racial Bias Score (+ is Dem, - is GOP bias)	3	3							

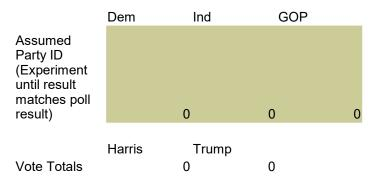


ALL DATA BELOW THIS LINE ARE IRRELEVANT TO THIS SCORESHEET

PARTY ID CALULATOR



	% Dem for Harris	% Dem for Trump	% Ind for Harris	% Ind for Trump	% GOP for Trump	% GOP for Harris
Party Vote:	0.899	0.085	0.449	0.534	0.886	0.103
Points earned	0	0	0	0	0	0



GENDER ID CALCULATOR

Gender ID Women Men based on Gender Vote

% Women for % Women for % Men for Harris Trump Harris

% Men for

Trump