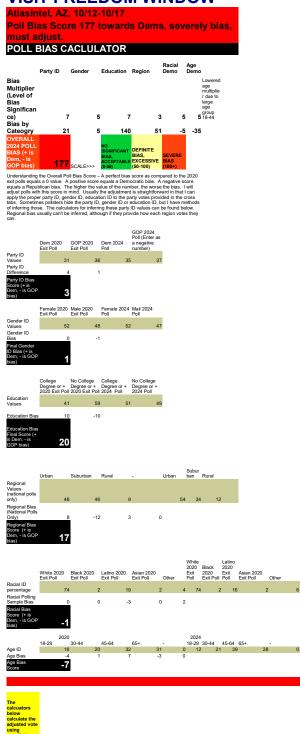

VISIT FREEDOM WINDOW




ADJUSTED PARTY ID CALULATOR

	Dem	Ind	GOP
Inferred (Most Likely) Party ID Assumed by Pollster	31	33	36

INFERRED PARTY ID CALULATOR





	URB	SUB	RUR			
Assumed Age ID (Experiment until result matches poll result)		46	46	9		
Harris Trump						
Vote Totals	50).3	48.7			

	TORS A	BOVE	VERAGE						
RIS 48	TRUMP 49 .3	3		<*<<<<					
			2-10/17			<			
iust	ed Pol	Bias	Score 0), no bi	as				
				,	Racial	Age			
	Party ID	Gender	Education	Region	Demo	Demo			
iplier							Lowered age multiplie		
el of							r due to large		
ifican		7	5	7	3	55	group 18-44		
by		0	5			0 0			
ogry RALL			3	0			,		
POLL (+ is			NO SIGNIFICAN BIAS.	BIAS.	SEVERE				
- is bias)		SCALE>>>	ACCEPTABI (0-50)	EXCESSIVE (50-100)	BIAS (100+)				
tanding	the Overell D	Bine Cores	A manfa at his	as score as cor mocratic bias.	npared to th A negative :	e 2020 score			
a Repu polls wit	blican bias. 1 th this score in	The higher the n mind. Usual	value of the nully the adjustme	umber, the wors	se the bias. ward in that	I will I can			
ie prop iometin ring tho	er party iD, ge nes polisters h se. The calci	nide the party alators for infe	ID, gender ID c rring these par	as score as con mocratic bias. umber, the wors ent is straightfor party votes pro r education ID, ty ID values can rovide how eac	but I have r be found b	nethods ielow.			
I bias I	usually can't t	e inferred, alt	hough if they p	rovide how eac	h region vot	es they			
				GOP 2024 Poll (Enter a	15				
)	Dem 2020 Exit Poll	GOP 2020 Exit Poll	Dem 2024 Poll	a negative number)	-				
					36				
e		0	0						
Bias is s GOP	,	0							
	Female 202 Exit Poll	0 Male 2020 Exit Poll	Female 202 Poll	4 Mail 2024 Poll					
D	ŧ	52	48	52 4	17				
nder	_	0	-1						
+ is GOP		1							
	College Degree or +	No College Degree or + oll 2020 Exit P	College Degree or +	No College Degree or + 2024 Poll					
n					59				
n Bias		0	0	41 :	28				
n Rips		0	0						
ore (+ - is		0							
is)									
is)	Urban	Suburban	Rural		Urban	Subur ban	Rural		
s)	Urban	Suburban				ban			
s) polls	Urban	Suburban	Rural 46	9		Subur ban 6 46			
I Polls I Bias I Polls	Urban	Suburban		9		ban			
I I polls I Bias I Polls	Urban 4	Suburban	46		4	ban			
I I polls I Bias I Polls	Urban 4	Suburban	46		4	ban			
s) polls Bias Polls	Urban 4	Suburban	46		4	ban 6 46 White	5 9 Lati	10	
s) polls Bias Polls	Urban 4	Suburban	46 O		4	ban 6 46	5 9	io) Asian 2022 Fiti Poll)
s) polls I Bias I Polls I Bias is GOP	Urban 4 White 2020 Exit Pol	Suburban 16 0 0 Black 2020	46 0 Latino 2020 Exit Poll	0 Asian 2020	0 Other	6 46 White 2020 Exit	Latir Black 2020 2020 Exit Exit Poll Poll	Asian 2020) Other
I Polls I Polls I Bias I Polls I Bias S GOP	Urban 4 White 2020 Exit Pol	Suburban 16 0 0 Black 2020 Exit Poll	46 0 Latino 2020 Exit Poll	0 Asian 2020 Exit Poll	4 0 Other 2	White 2020 Exit Poll	Latir Black 2020 2020 Exit Exit Poll Poll	Asian 2020 Exit Poll	Othe
as) al polls al Polls al Polls al Polls s GOP D age colling Bias	Urban 4 White 2020 Exit Poll	Suburban 6 0 Eliack 2020 Exit Poll 74 0	46 0 Latino 2020 Exit Poll 2	0 Asian 2020 Exit Poll 19	4 0 Other 2	ban 6 46 White 2020 Exit Poll 4 74	Latir Black 2020 2020 Exit Exit Poll Poll	Asian 2020 Exit Poll	Othe
as) al polls al Polls al Polls al Polls s GOP D age colling Bias	Urban White 2020 Exit Poll	Suburban 16 0 Black 2020 Exit Poll 74 0	46 0 Latino 2020 Exit Poll 2	0 Asian 2020 Exit Poll 19	4 0 Other 2	ban 6 46 2020 Exit 4 74 0	3 9 Black 2020 2020 Ext Exti Poll Poll	Asian 2020 Exit Poll	Othe
as) al al polls al Bias al Pias al Bias al Bias al Bias al Bias colling Bias t+ is sis GOP	Urban White 2020 Exit Poll 7 202 18-29	Suburban 16 0 Black 2020 Exit Poll 74 0 0 0 0 30-44	46 0 Latino 2020 Exit Poll 2 0	0 Asian 2020 Exit Poll 19 0	4 0 0ther 2 0	ban 6 46 White 2020 4 74 0 2024 18-29	5 9 Black 2020 2020 Exit Poll Poll 5 2	Asian 2020 Exit Poll 19	2 -
polls Bias Polls Bias GOP ge ge	Urban 4 White 2020 Exit Poil 7 18-29	Suburban 16 0 Black 2020 Exit Poll 74 0 0 0 0 30-44	46 0 Latino 2020 Exit Poll 2 0	0 Asian 2020 Exit Poll 19 0	4 0 Other 2 0	ban 6 46 White 2020 Exit Poll 4 74 0	5 9 Black 2020 Black 2020 Exit Poll Poll 5 2 30-44 45-6	Asian 2020 Exit Poll	Othe