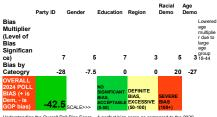

Visit FreedomWindow.net

Sheet1

Insider Adv, AZ, 10/20-10/21 Poll Bias Score -42.5 towards GOP, insignificant bias, included in my averages. POLL BIAS CACLULATOR



Understanding the Overall POL Bias Score – A perfect bias score as compared to the 2020 exit polic equals a Ovalia. A positive score equals a Demoratic bias. A negative score equals a Republican bias. The higher the value of the number, the worse the bias. I valid adjust polis within so Valid. A positive score equals a Demoratic bias. A negative score equals a Republican bias. The higher the value of the number, the worse the bias. I valid adjust polis within so Valid. A negative score equals a score equals a score equals and the score equals and th



	Female 2020 Exit Poll	Male 2020 Exit Poll		Female 2024 Poll	Mail 2024 Poll	
Gender ID Values	52		48	50.5		48
Gender ID Bias	-1.5	5	0			
Final Gender ID Bias (+ is Dem, - is GOP bias)	-1.5					

	College Degree or + 2020 Exit Poll	No College Degree or + 2020 Exit Poll	College Degree or + 2024 Poll	No College Degree or + 2024 Poll
Education Values	41	59	41	59
Education Bias	0	0		
Education Bias Final Score (+ is Dem, - is GOP bias)	0	n/a		

	Urban	Suburban	Rural		Urban	Sul bar		
Regional Values (national polls only)		46	46	9		46	46	9
Regional Bias (National Polls Only)		0	0	0	0			
Regional Bias Score (+ is Dem, - is GOP bias)		0 _{n/a}						

	White 2020 Exit Poll	Black 2020 Exit Poll	Latino 2 Exit Pol				tit 20	ack 2	atino 020 xit Asian 2 oll Exit Pol		
Racial ID percentage	74		2	19	2	4	72	4	20	0	5
Racial Polling Sample Bias	-2		2	1	-2	1					
Racial Bias Score (+ is Dem, - is GOP bias)	4										
	2020					:	2024				
	1		2	3 -	-		1	2	3-B371	-	
Age ID	29		47	24	0	0	23	50	27	0	0
Age Bias Age Bias Score	 -9		3	3	0	0					


The calcuators below calculate the adjusted vote using supplied

ADJUSTED PARTY ID CALULATOR

	Dem	Ind	(GOP
Inferred (Most Likely) Party ID Assumed by Pollster		31	33	36

INFERRED PARTY ID CALULATOR

	Dem	Ind	GOP
Inferred (Most Likely) Party ID			
Assumed by Pollster	31	29	40



	URB	SUB	RUR	
Assumed Age ID (Experiment until result matches poll result)		46	46	9
	Harris	Trum	р	
Vote Totals	-			

RRIS	TRUMP								
	-		<<<<<	<~~<<	~~~~~	<			
juste	ed Poll	Bias	Score (), no bi	as				
					Racial	Age			
•	Party ID	Gender	Education	Region	Demo	Demo	Lowered		
iplier							age multiplie		
el of							r due to large		
ifican	;	-	-	7	•		group 18-44		
by			5						
RALL	()	5	0	0	0 0)		
POLL (+ is			NO SIGNIFICAN						
, - is bias)			BIAS, ACCEPTABI	BIAS, EXCESSIVE	SEVERE BIAS				
		JUALL	(0-50)	(50-100)	(100+)	2020			
olls equal	s a 0 value. A	positive sco	re equals a De	mocratic bias.	A negative	score			
t polls wit	h this score in ar party ID, get	mind. Usual nder ID. edu	lly the adjustme cation ID to the	ent is straightfo	rward in that wided in the	it I can			
Sometim rring tho	es polisters hi se. The calcul	de the party lators for infe	a – A perfect bia re equals a De value of the nully the adjustme cation ID to the ID, gender ID o rring these par though if they p	r education ID ty ID values ca	but I have n be found I	methods below.			
nal bias i	usually can't b	e inferred, alt	though if they p	rovide how eac	h region vo	tes they			
				GOP 2024 Poll (Enter a					
	Dem 2020 Exit Poll	GOP 2020 Exit Poll	Dem 2024 Poll	Poll (Enter a a negative number)	iS				
ID s	3				36				
ID BDCe		0	0						
ID Bias (+ is			0						
- is GOP	C)							
	Female 2020	Male 2020	Female 202	4 Mail 2024					
er ID	Exit Poll	Exit Poll	Poll	Poll					
s er ID	5:			52 -	47				
Gender		D	-1						
as (+ is - is GOP	1								
	College	No College	College	No College					
	Degree or + 2020 Exit Pol	Degree or + I 2020 Exit P	College + Degree or + foll 2024 Poll	Degree or + 2024 Poll					
ation s	4	1	59	41 :	59				
ation Bias	. 1	0	0						
ation Bias Score (+									
n, - is bias)	C)							
,		-				Subur			
nal	Urban	Suburban	Rural	-	Urban	ban	Rural		
s nal polls									
nal Bias	4	6	46	9	4	46 46	9		
nal Polls		0	0	0	0				
nal Bias (+ is - is GOP									
- is GOP	0)							
		D				White 2020 Exit	Latino Black 2020		
	White 2020 Exit Poll	Black 2020 Exit Poll	Latino 2020 Exit Poll	Asian 2020 Exit Poll	Other	Exit Poll	2020 Exit Exit Poll Poll	Asian 2020 Exit Poll	Other
	7.	4	2	19	2	4 74	2 19	9	2
ntage		0	0	0	0	0			
ntage I Polling Ie Bias									
ntage I Polling Ie Bias									
ntage I Polling Ie Bias									
ntage I Polling Ie Bias	2020	0	45.04	85.		2024		ee.	
I ID ntage I Polling Ie Bias I Bias I Bias - is GOP D D	0	0 30-44 6	45-64 20	65+. 32 :	- 31 0		30-44 45-64	65+. 2	- 31