
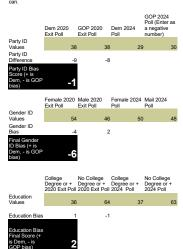
Visit FreedomWindow.net

Washington Post, MI, 9/30-10/15 Poll Bias Score 57 to Dems, definite bias, will adjust

POLL BIAS CACLULATOR




Understanting the Overall Poll Biss Score - A perfect biss score as compared to be 2020 out polls equals a 0 value. A positive score equals a Democratic bias. A regardite score equals a Penulsian hiss. The higher the value of the number, the voce the bias. I vill adjust polls with this score in mind. Usually the adjustment is straightforward in that I can apply the proper party I/D, gender I/D, deutacin ID to the party volts provided in the cross tabs. Sometimes polisters hide the party I/D, gender I/D or education ID, but I have methods of inferring those. The calculations for inferring these party I/D values can be found below. Regional bias usually can't be inferred, although if they provide how each region votes they can.



	Northeast 2020 Exit Poll	South 2020 Exit Poll	Midwest 202 Exit Poll	0 West 2020 Exit Poll	North- east 2024 Poll	South 2024 Poll	West 2024 Poll
Regional Values (national polls only)							
Regional Bias (National Polls Only)	0		0	0	0		
Regional Bias Score (+ is Dem, - is GOP	0						

	White 2020 Exit Poll	Black 2020 Exit Poll	Latino 2020 Exit Poll	other		White 2024 Poll	Black 2024 Poll	Latino 2024 Poll	other	
Racial ID percentage	8	1	0	0	19	78	14	1	4	4
Racial Polling Sample Bias	-	3	14	4	-15					
Racial Bias Score (+ is Dem, - is GOP bias)	(



The calcuators below calculate the adjusted vote using supplied sample ratios