## Visit FreedomWindow.net

Forbes/HarrisX, National, 10/21-10/21
Poll Bias Score 5, no bias, included in my average.

## POLL BIAS CACLULATOR Party ID Gender Education Region Racial Demo Age Bias Multiplier (Level of Bias Significance) 10 5 5 3 5 5 Bias by Cateogry 10 -10 -10 0 5 10

COP bias)

SCALE>>>

SCALE>>

SCALE>>>


SCALE>>


SCALE>>>

SCALE>>

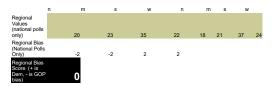
SCALE>>>











	White 2020 Exit Poll	Black 2020 Exit Poll	0		White 2024 E Poll	Bla 202 xit Exi Pol	14 t	
Racial ID percentage	67	, .	13	17	0	68	13	19
Racial Polling Sample Bias			0	2	0			_
Racial Bias Score (+ is Dem, - is GOP bias)	1							



## DATA BELOW THIS LINE IS NOT RELEVANT TO THIS SCORESHEET



	18-29 Exit Poll	30-44 Exit Poll	45-64 Exit Poll	65+ Exit Poll	18-29 2024 Poll	30-44 2024 Poll	45-64 2024 Poll	60+ Poll	
Age ID	1	7 :	23 34	3 22	0 -	-	-	-	
Age Bias	#VALUE	! #VALU	E! #VALUE	! #VALUE!					