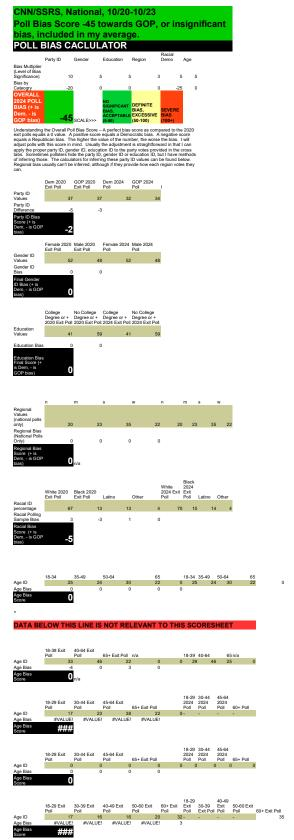

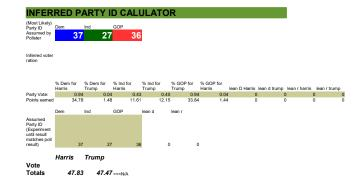
### Visit FreedomWindow.net






## 



### ADJUSTED EDUCATION ID CALCULATOR



#### (Experiment until result matches poll result)

Harris Trump Vote Totals 47.1 47.26


### ADJUSTED RACIAL DEMOS CALCULATOR



### INFERRED RACIAL DEMOS CALCULATOR

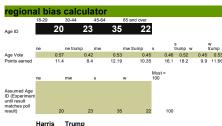
Points earned 21.73 15.99 25.37 31.27

College No College
Degree or + Degree



INFERRED EDUCATION ID CALCULATOR






- - n/a

# ADJUSTED AGE ID CALCULATOR 17 32 30 22 % 18-29 for Trump 18-29 for Trump 30-49 50-84 50-84 65


Harris Trump

#### ADJUSTED GENDER ID CALCULATOR



Harris Trump averaged the four adjusted results listed above in bold font ADJUSTED POLL BIAS CACLULATOR - New Score is 0, or no bias

	Party ID	Gender	Education	Region	Racial Demo	Age	
Bias Multiplier (Level of Bias Significance)	10	)	5	5	5	5	5
Bias by Cateogry	(	)	00	0	0	0	0
OVERALL 2024 POLL BIAS (+ is Dem, - is GOP bias)	o	SCALE>>>	NO SIGNIFICANT BIAS, ACCEPTABL (0-50)	DEFINITE BIAS, E EXCESSIVE (50-100)	SEVERE BIAS (100+)	•	



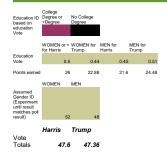
0.41 0.55 0.79 0.13 0.54 0.37 0.62 Points earned 28.7 38.5 7.9 1.3 7.56 5.18 2.48 
 Assumed Racial ID
 White
 Black
 Latino
 other

 70
 10
 14
 4
 Harris Trump Vote 46.64 46.18

Totals

INFERRED AGE ID CALCULATOR Age ID 25 24 30 22 18-34 18-34 35-49 35-49 50-64 50-64 65+. 65+. Age Vote 0.51 0.51 0.41 0.48 0.47 0.42 0.51 0.5 0.48 Points earned 12.75 10.25 11.52 11.28 12.6 15.3 11 10.56 Harris Trump 47.87 47.39

#### INFERRED GENDER ID CALCULATOR





College No College College No College
Degree or + De

Education Bias #VALUE! #VALUE!

| North-east | South 2020 | Mildwest 2020 West 2020 | east 2024 | 2024 | 2024 | 2024 | 2024 | 2024 | 2024 | 2024 | 2024 | 2024 | 2024 | 2024 | 2024 | 2024 | 2024 | 2024 | 2024 | 2024 | 2024 | 2024 | 2024 | 2024 | 2024 | 2024 | 2024 | 2024 | 2024 | 2024 | 2024 | 2024 | 2024 | 2024 | 2024 | 2024 | 2024 | 2024 | 2024 | 2024 | 2024 | 2024 | 2024 | 2024 | 2024 | 2024 | 2024 | 2024 | 2024 | 2024 | 2024 | 2024 | 2024 | 2024 | 2024 | 2024 | 2024 | 2024 | 2024 | 2024 | 2024 | 2024 | 2024 | 2024 | 2024 | 2024 | 2024 | 2024 | 2024 | 2024 | 2024 | 2024 | 2024 | 2024 | 2024 | 2024 | 2024 | 2024 | 2024 | 2024 | 2024 | 2024 | 2024 | 2024 | 2024 | 2024 | 2024 | 2024 | 2024 | 2024 | 2024 | 2024 | 2024 | 2024 | 2024 | 2024 | 2024 | 2024 | 2024 | 2024 | 2024 | 2024 | 2024 | 2024 | 2024 | 2024 | 2024 | 2024 | 2024 | 2024 | 2024 | 2024 | 2024 | 2024 | 2024 | 2024 | 2024 | 2024 | 2024 | 2024 | 2024 | 2024 | 2024 | 2024 | 2024 | 2024 | 2024 | 2024 | 2024 | 2024 | 2024 | 2024 | 2024 | 2024 | 2024 | 2024 | 2024 | 2024 | 2024 | 2024 | 2024 | 2024 | 2024 | 2024 | 2024 | 2024 | 2024 | 2024 | 2024 | 2024 | 2024 | 2024 | 2024 | 2024 | 2024 | 2024 | 2024 | 2024 | 2024 | 2024 | 2024 | 2024 | 2024 | 2024 | 2024 | 2024 | 2024 | 2024 | 2024 | 2024 | 2024 | 2024 | 2024 | 2024 | 2024 | 2024 | 2024 | 2024 | 2024 | 2024 | 2024 | 2024 | 2024 | 2024 | 2024 | 2024 | 2024 | 2024 | 2024 | 2024 | 2024 | 2024 | 2024 | 2024 | 2024 | 2024 | 2024 | 2024 | 2024 | 2024 | 2024 | 2024 | 2024 | 2024 | 2024 | 2024 | 2024 | 2024 | 2024 | 2024 | 2024 | 2024 | 2024 | 2024 | 2024 | 2024 | 2024 | 2024 | 2024 | 2024 | 2024 | 2024 | 2024 | 2024 | 2024 | 2024 | 2024 | 2024 | 2024 | 2024 | 2024 | 2024 | 2024 | 2024 | 2024 | 2024 | 2024 | 2024 | 2024 | 2024 | 2024 | 2024 | 2024 | 2024 | 2024 | 2024 | 2024 | 2024 | 2024 | 2024 | 2024 | 2024 | 2024 | 2024 | 2024 | 2024 | 2024 | 2024 | 2024 | 2024 | 2024 | 2024 | 2024 | 2024 | 2024 | 2024 | 2024 | 2024 | 2024 | 2024 | 2024 | 2024 | 2024 | 2024 | 2024 | 2024 | 2024 | 2024 | 2024 | 2024 | 2024 | 2024 | 2024 | 2024 | 2024 | 2024 | 

	White 2020 Exit Poll	Black 2020 Exit Poll	Latino	0	White 2024 Er Poll	Bla 202 cit Exit Poll	4	0	
Racial ID percentage	6	,	13	13	8	67	13	13	8
Racial Polling Sample Bias		)	0	0	0				
Racial Bias Score (+ is Dem, - is GOP bias)									

	18-34 Exit	34-44 Exit	45-54 Exit		65+ Exit		34-44	45-54 Exit	54-64 Exit	
>>>>>>>	Poll	Poll	Poll	Poll	Poll	Poll	Exit Poll	Poll	Poll	65+ Exit Poll
Age ID	2	5 15	18	20	22	25	15	18	20	22
Age Bias	-	) (		0	0					
Age Blas Score	0	)								
Points earned	,	0	0	0	1					