
Visit FreedomWindow.net Freedom from biased polls


HarrisX, National, 10/27-10/29

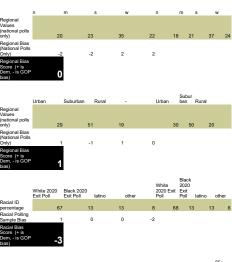
Poll Bias Score = -15, insignificant bias. No notable areas of bias, included in my average.

POLL BIAS CACLULATOR



Understanding the Overall Poll Bias Score – A perfect bias score as compared to the 2020 explosi equals a Value. A positive score equals a Demoracti bias. A negative score equals a Republican bias. The higher the value of the number, the worse the bias. I will adjust poll swith his score in mind. Usually the adjustment is straightfoward in that I can apply the proper party ID, gender ID. education ID to the party votes provided in the cross table. Sometimes posities hide the party ID, gender ID or education ID, but I have methods of inferring those. The calculators for inferring these party ID values can be found below. Regional bias usually can't be inferred, although if they provide how each region works they





DATA BELOW THIS LINE IS NOT RELEVANT TO THIS SCORESHEET | 18-29 Exit | 30-44 Exit | 45-64 Exit | 18-29 | 30-44 | 45-64 | 45-64 | 45-64 | 45-64 | 45-64 | 45-64 | 45-64 | 45-64 | 45-64 | 45-64 | 45-64 | 45-64 | 45-64 | 45-64 | 45-64 | 45-64 | 45-64 | 45-64 | 45-64 | 45-64 | 45-64 | 45-64 | 45-64 | 45-64 | 45-64 | 45-64 | 45-64 | 45-64 | 45-64 | 45-64 | 45-64 | 45-64 | 45-64 | 45-64 | 45-64 | 45-64 | 45-64 | 45-64 | 45-64 | 45-64 | 45-64 | 45-64 | 45-64 | 45-64 | 45-64 | 45-64 | 45-64 | 45-64 | 45-64 | 45-64 | 45-64 | 45-64 | 45-64 | 45-64 | 45-64 | 45-64 | 45-64 | 45-64 | 45-64 | 45-64 | 45-64 | 45-64 | 45-64 | 45-64 | 45-64 | 45-64 | 45-64 | 45-64 | 45-64 | 45-64 | 45-64 | 45-64 | 45-64 | 45-64 | 45-64 | 45-64 | 45-64 | 45-64 | 45-64 | 45-64 | 45-64 | 45-64 | 45-64 | 45-64 | 45-64 | 45-64 | 45-64 | 45-64 | 45-64 | 45-64 | 45-64 | 45-64 | 45-64 | 45-64 | 45-64 | 45-64 | 45-64 | 45-64 | 45-64 | 45-64 | 45-64 | 45-64 | 45-64 | 45-64 | 45-64 | 45-64 | 45-64 | 45-64 | 45-64 | 45-64 | 45-64 | 45-64 | 45-64 | 45-64 | 45-64 | 45-64 | 45-64 | 45-64 | 45-64 | 45-64 | 45-64 | 45-64 | 45-64 | 45-64 | 45-64 | 45-64 | 45-64 | 45-64 | 45-64 | 45-64 | 45-64 | 45-64 | 45-64 | 45-64 | 45-64 | 45-64 | 45-64 | 45-64 | 45-64 | 45-64 | 45-64 | 45-64 | 45-64 | 45-64 | 45-64 | 45-64 | 45-64 | 45-64 | 45-64 | 45-64 | 45-64 | 45-64 | 45-64 | 45-64 | 45-64 | 45-64 | 45-64 | 45-64 | 45-64 | 45-64 | 45-64 | 45-64 | 45-64 | 45-64 | 45-64 | 45-64 | 45-64 | 45-64 | 45-64 | 45-64 | 45-64 | 45-64 | 45-64 | 45-64 | 45-64 | 45-64 | 45-64 | 45-64 | 45-64 | 45-64 | 45-64 | 45-64 | 45-64 | 45-64 | 45-64 | 45-64 | 45-64 | 45-64 | 45-64 | 45-64 | 45-64 | 45-64 | 45-64 | 45-64 | 45-64 | 45-64 | 45-64 | 45-64 | 45-64 | 45-64 | 45-64 | 45-64 | 45-64 | 45-64 | 45-64 | 45-64 | 45-64 | 45-64 | 45-64 | 45-64 | 45-64 | 45-64 | 45-64 | 45-64 | 45-64 | 45-64 | 45-64 | 45-64 | 45-64 | 45-64 | 45-64 | 45-64 | 45-64 | 45-64 | 45-64 | 45-64 | 45-64 | 45-64 | 45-64 | 45-64 | 45-64 | 45-64 | 45-64 | 45-64 | 45-64 | 45-64 | 45-64 | 45-64 | 45-64 | 45-64 | 45-64 | 45-64 | 45-64 | 45-64 | 45-64 | 45-64 | 45-64 | 45-64 | 45-64 | 18-35 Exit 36-44 Exit | Poll | Poll | 45+ Exit Poll | r/a | 2024 2024 45+ | 2024 1/a | 2028 | 2024 2024 1/a | 2028 | 2028 | 2028 | 2028 | 2028 | 2028 | 2028 | 2028 | 2028 | 2028 | 2028 | 2028 | 2028 | 2028 | 2028 | 2028 | 2028 | 2028 | 2028 | 2028 | 2028 | 2028 | 2028 | 2028 | 2028 | 2028 | 2028 | 2028 | 2028 | 2028 | 2028 | 2028 | 2028 | 2028 | 2028 | 2028 | 2028 | 2028 | 2028 | 2028 | 2028 | 2028 | 2028 | 2028 | 2028 | 2028 | 2028 | 2028 | 2028 | 2028 | 2028 | 2028 | 2028 | 2028 | 2028 | 2028 | 2028 | 2028 | 2028 | 2028 | 2028 | 2028 | 2028 | 2028 | 2028 | 2028 | 2028 | 2028 | 2028 | 2028 | 2028 | 2028 | 2028 | 2028 | 2028 | 2028 | 2028 | 2028 | 2028 | 2028 | 2028 | 2028 | 2028 | 2028 | 2028 | 2028 | 2028 | 2028 | 2028 | 2028 | 2028 | 2028 | 2028 | 2028 | 2028 | 2028 | 2028 | 2028 | 2028 | 2028 | 2028 | 2028 | 2028 | 2028 | 2028 | 2028 | 2028 | 2028 | 2028 | 2028 | 2028 | 2028 | 2028 | 2028 | 2028 | 2028 | 2028 | 2028 | 2028 | 2028 | 2028 | 2028 | 2028 | 2028 | 2028 | 2028 | 2028 | 2028 | 2028 | 2028 | 2028 | 2028 | 2028 | 2028 | 2028 | 2028 | 2028 | 2028 | 2028 | 2028 | 2028 | 2028 | 2028 | 2028 | 2028 | 2028 | 2028 | 2028 | 2028 | 2028 | 2028 | 2028 | 2028 | 2028 | 2028 | 2028 | 2028 | 2028 | 2028 | 2028 | 2028 | 2028 | 2028 | 2028 | 2028 | 2028 | 2028 | 2028 | 2028 | 2028 | 2028 | 2028 | 2028 | 2028 | 2028 | 2028 | 2028 | 2028 | 2028 | 2028 | 2028 | 2028 | 2028 | 2028 | 2028 | 2028 | 2028 | 2028 | 2028 | 2028 | 2028 | 2028 | 2028 | 2028 | 2028 | 2028 | 2028 | 2028 | 2028 | 2028 | 2028 | 2028 | 2028 | 2028 | 2028 | 2028 | 2028 | 2028 | 2028 | 2028 | 2028 | 2028 | 2028 | 2028 | 2028 | 2028 | 2028 | 2028 | 2028 | 2028 | 2028 | 2028 | 2028 | 2028 | 2028 | 2028 | 2028 | 2028 | 2028 | 2028 | 2028 | 2028 | 2028 | 2028 | 2028 | 2028 | 2028 | 2028 | 2028 | 2028 | 2028 | 2028 | 2028 | 2028 | 2028 | 2028 | 2028 | 2028 | 2028 | 2028 | 2028 | 2028 | 2028 | 2028 | 2028 | 2028 | 2028 | 2028 | 2028 | 2028 | 2028 | 2028 | 2028 | 2028 | 2028 | 2028 | 2028 | 2028 | 2028 | 2028 | 2028 | 2028 | 2028 | 2028 | 2028 | 2028 | 20 Age Bias 0 0 0 0 0 Age Bias 0 0 0 0 0 | 18-29 Ent | 30-39 Exit | 40-49 Ent | 50-64 Exit | 65+ Exit | Exit | 30-39 Exit | 10-64 Exit | Poli | Exit | 20-30-30 Exit | 10-64 Exit | Poli | Pol Harris Trump Vote Totals 0 0 PARTY ID CALULATOR Inferred (Most Likely) Party ID Assumed by Pollster 37 27 36 Inferred voter ration | No. | No.