



Bias Significan						
ce)	10	6	6	3	5	5
Bias by						
Cateogry	0	-12	0	0	20	-55
OVERALL						
2024 POLL				DEFINITE		
BIAS (+ is				BIAS.	SEVERE	
Dem, - is	-47		MILD BIAS	EXCESSIVE	BIAS	
GOP bias)	-47	SCALE>>>	(0-50)	(50-100)	(100+)	

Understanding the Overall Poll Bias Score – A perfect bias score as compared to the 2020 exit polls equals a 0 value. A positive score equals a Democratic bias. An equative score equals a Republican bias. The higher the value of the number, the worse the bias. I will adjust polls with this score in mind. Usually the adjustment is straightforward in that I can apply the proper party ID, gender ID, education ID to the party voles provided in the cross tabs. Sometimes pollsters hide the party ID, gender ID or education ID, but I have methods of inferring those. The calculators for inferring these party ID values can be found below. Regional bias usually can't be inferred, although if they provide how each region votes they can.







Racial Polling Sample Bias

Age ID

Age Bias Age Bias Score

(+ is ⊦is De

-1

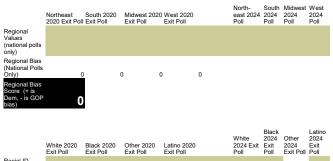
-6

-11

1

-1

SCORESHEET - TRAFALGAR 10/7-10/8



-1

 30-39
 50-64

 18-29 Exit
 30-39 Exit
 40-49 Exit
 50-64 Exit
 18-29 Exit
 Exit
 40-49 Exit
 65+ Exit
 18-29 Exit
 Exit
 40-49 Exit
 65+ Exit
 18-29 Exit
 Exit
 40-49 Exit
 65+ Exit
 18-29 Exit
 Exit
 14-10 IPoli
 65+ Exit
 16-10 IPoli
 Foli
 Foli

4

NOTHING BELOW THIS LINE IS RELEVANT TO THIS BIAS

Dem, - is GOP bias)								
	White 2020 Exit Poll	Black 2020 Exit Poll	Other 2020 Exit Poll	Latino 2020 Exit Poll		White 2024 Exit Poll	Black 2024 Exit Poll	Other 2024 Exit Po
Racial ID percentage	6	1 :	29	1	7	60) 30)

3

6

Page 1

20

4