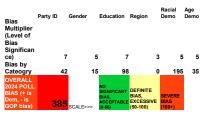

## Visit FreedomWindow.net

Sheet1

USA Today/Suffolk, WI, 10/20-10/23 Poll Bias Score 385 to Dems, extreme bias, must adiust. POLL BIAS CACLULATOR



Understanding the Overal Pol Bias Score – A perfect bias score as compared to the 2020 exit pols equals a Q value. A positive score equals a Democratic bias. A negative score equals a Republication bias. The higher the value of the number, the worse the bias. I will adjust pols with this score in mind. Usually the adjustment is straightforward in that I can adjust poly the proper party ID, gender ID, education ID to the party voles provided in the cross tabs. Sometimes polisters this the data party ID, gender ID, due thave method of infering biase.



	Female 2020 Exit Poll	Male 2020 Exit Poll	Female 202 Poll	4 Mail 2024 Poll	
Gender ID Values	50	)	50	51	48
Gender ID Bias	1		-2		
Final Gender ID Bias (+ is Dem, - is GOP bias)	3				

		No College Degree or + 2020 Exit Poll	Degree or +	No College Degree or + 2024 Poll
Education Values	34	66	41	59

Education Bias	7	-7	
Education Bias Final Score (+			
is Dem, - is GOP bias)	14		

 
 Northeast
 South 2020
 Midwest 2020
 West 2020
 South 2024
 Midwest 2024
 West 2024
 2024
 2024
 2024
 2024
 2024
 2024
 2024
 2024
 2024
 2024
 2024
 2024
 2024
 2024
 2024
 2024
 2024
 2024
 2024
 2024
 2024
 2024
 2024
 2024
 2024
 2024
 2024
 2024
 2024
 2024
 2024
 2024
 2024
 2024
 2024
 2024
 2024
 2024
 2024
 2024
 2024
 2024
 2024
 2024
 2024
 2024
 2024
 2024
 2024
 2024
 2024
 2024
 2024
 2024
 2024
 2024
 2024
 2024
 2024
 2024
 2024
 2024
 2024
 2024
 2024
 2024
 2024
 2024
 2024
 2024
 2024
 2024
 2024
 2024
 2024
 2024
 2024
 2024
 2024
 2024
 2024
 2024
 2024
 Regional Values

only)					
Regional Bias (National Polls Only)	0	0	Ō	0	
Regional Bias Score (+ is Dem, - is GOP bias)	<b>0</b> <sub>n/a</sub>				

	White 2020 Exit Poll	Black 2020 Exit Poll	Latino 2020 Exit Poll	Asian 2020 Exit Poll	Other	White 2020 Exit Poll	Black 2020 Exit Poll	Latino 2020 Exit Poll	Asian 2020 Exit Poll	Other
Racial ID percentage	86		6	4	1	2 6	7 13	2 12		4 5
Racial Polling Sample Bias	-19	)	6	8	3	3				
Racial Bias Score (+ is Dem, - is GOP bias)	39									

 
 18-34
 35-49
 50-64
 65+.
 18-34
 35-49
 50-64
 65+.

 21
 21
 32
 26
 22
 23
 27
 27

 1
 2
 -5
 1
 2
 -5
 1
 Age ID 7




L DATA BENEATH THIS LINE IS NOT PART OF THIS SPREADSHEET

	ADJUSTED	PARTY ID	CALULATOR
--	----------	----------	-----------

	Dem	Ind	GOP	
Inferred (Most Likely) Party ID Assumed by Pollster	32	31	37	

INFER	RED	P/	ARTY	1	) C	۹LL	ILA	TC	R
	Dem		Ind		GOP				
Inferred (Most Likely)									
Party ID Assumed by									
Pollster		43		13		-44			



CALCUL	DJUSTED V ATORS AB				OLD FA		TOTAL	S IN		
HARRIS							natching ided=			
47.								,		
USA T	oday/S	uffolk \	Wiscon	sin		undeci	1080			
Adjust	ted Poll	Bias S	Score 0,	, no bi	as					
	Party ID	Gender	Education	Region	Racial Demo	Age Demo	<b>,</b>			
Bias Multiplier										
(Level of Bias Significar	•									
ce) Bias by	. 7	7	5 7	7	3	55	5			
Cateogry OVERALL 2024 POLI	C	) (	0 0	)	0	0 0	)			
BIAS (+ is			NO SIGNIFICANT BIAS	BIAS,	SEVERE					
Dem, - is GOP bias)	0		ACCEPTABLE (0-50)	(50-100)	(100+)					
Understandin exit polls equ equals a Ren	ig the Overall Po als a 0 value. A ublican bias. ⊤	oll Bias Score	- A perfect bias a equals a Dem value of the num	ocratic bias.	npared to t A negative se the bias	he 2020 score I will				
adjust polls w apply the pro tabs. Someti	ig the Overall Po ials a 0 value. A ublican bias. Th vith this score in per party ID, ger imes pollsters hi iose. The calcul s usually can't be	mind. Usually nder ID, educa ide the partv IF	y the adjustmen ation ID to the p D, gender ID or	t is straightfor arty votes pro education ID	ward in the vided in the but I have	at I can e cross methods				
of inferring th Regional bias can.	ose. The calcul s usually can't be	lators for inferr e inferred, alth	ring these party lough if they pro	ID values car wide how eac	h be found h region vo	below. Ites they				
				GOP 2024						
	Dem 2020 Exit Poll	GOP 2020 Exit Poll	Dem 2024 Poll	Poll (Enter a a negative number)	IS					
Party ID /alues Party ID	32	2 3	17 32	2 3	37					
)ifference Party ID Bias	(	D	0							
core (+ is lem, - is GO ias)	P 0									
	Female 2020 Exit Poll	Male 2020	Female 2024 Poll	Mail 2024 Poll						
ender ID alues	Exit Poll	Exit Poll			50					
iender ID ias inal Gender	(	0	0							
D Bias (+ is Dem, - is GO	<sup>P</sup> 0									
bias)										
	College Degree or + 2020 Exit Pol	No College Degree or + Il 2020 Exit Po	College Degree or + all 2024 Poll	No College Degree or + 2024 Poll						
Education /alues	34				36					
Education Bia	as (	0	0							
Education Bia Final Score ( <sup>.</sup> is Dem, - is GOP bias)	as +									
GOP bias)	0									
	Northeast 2020 Exit Pol	South 2020 Il Exit Poll	Midwest 2020 Exit Poll	) West 2020 Exit Poll	North- east 202 Poll	South 4 2024 Poll	Midwest 2024 Poll	West 2024 Poll		
Regional Values										
(national poll: only) Regional Bia: (National Pol	s									
Only)	(	0	0 0	)	0					
Regional Bias Score (+ is Dem, - is GO sias)	<sup>Р</sup> (	0								
,		•								
				Asian 2020		White 2020 Exit	Black 2020	Latino 2020 Exit	Asian 2020	
	White 2020	Black 2020	Latino 2020					D	Exit Poll	0
	Exit Poll	Black 2020 Exit Poll	Latino 2020 Exit Poll	Exit Poll	Other	Poll	Exit Poll			
percentage Racial Polling Sample Bias	Exit Poll 86	Exit Poll	Latino 2020 Exit Poll 6 4 1 0	Exit Poll	Other 1 0	Poll 2 87 0				1
percentage Racial Polling	Exit Poll	Exit Poll 6 1	Exit Poll	Exit Poll	1	Poll 2 87				
percentage Racial Polling Sample Bias	Exit Poll	Exit Poll 6 1	Exit Poll	Exit Poll	1	Poll 2 87				
Sample Bias	Exit Poli	Exit Poll	Exit Poll	Exit Poll 4 0 65+. 2 2 2 2	1	Poll 2 87 0	50-64	65+.	l	