# Visit FreedomWindow.net Freedom from biased polls


# CNN, WI, 10/23-10/28

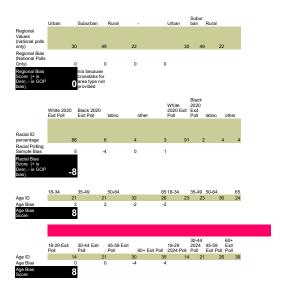
Poll Bias Score = Includes these pro-Harris biases, too many Dems, women, college degrees and pro-Harris age group share. Not offset by the one pro-Trump bias, too many white ID.


# **POLL BIAS CACLULATOR**




Understanding the Cwerall Pol Bias Score – A pertect bias score as compared to the 2020 view plot singuish of value. A positive score equals a Demoratio bias. A negative score equals a Republican bias. The higher the value of the number, the worse the bias. I will adults pole with this score in mind. Usasy the adjustment is straightforward in that I can apply the proper party (i) garder 10; education (ii) to the party views is traightforward in that I can state. Sometimes polities in fair the party (ii), gender 10 or education (ii). Unlike have methods that, Sometimes polities in fair the party (iii), gender 10 or education (iii). Unlike have methods for the party of the proper party (iii) and the proper party (iii) and the proper party (iii). The provide how each region votes they read.







### PARTY ID CALULATOR




	% Dem for Harris	% Dem for Trump	% Ind fo	or	% Ind for Trump	% GOP for Trump	% GOP for Harris
Party Vote:	0.9	9	0	0.38	0.49	0.95	0.04
Points earned	31.6	8	0	11.78	15.19	35.15	1.48




Harris Trump


GENDER ID CALCULATOR

44.9 50.3





# QUINNIPIAC EDUCATION ID CALCULATOR TO DETERMINE ADJUSTED POLL RESULT WHEN NON-WHITE EDUCATION ID IS LEFT OUT



White College	White No College	Non-White College	Non-White	White	Non-	Non college
Degree or +	Degree	Degree or +	No Degree	vote	white	share college share

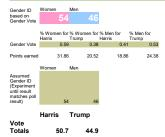
### PARTY ID CALULATOR

Inferred (Most Likely)	Dem	Ind		GOP
Party ID Assumed by Pollster		32	31	37

Points earned 31.68 0 11.78 15.19 35.15 1    Dem   Ind   GOP		% Dem for Harris	% Dem for Trump	% Ind f Harris	or	% Ind for Trump	% GOP for Trump	% GOP for Harris
Points earned 31.68 0 11.78 15.19 35.15 1    Dem   Ind   GOP								
Dem Ind GOP  Assumed Parly ID (Experiment until result matches poll	Party Vote:	0.9	19	0	0.38	0.4	9 0.9	5 0.04
Assumed Party ID (Experiment until result matches poll	Points earned	31.6	8	0	11.78	15.1	9 35.1	5 1.48
	Party ID (Experiment until result matches poll			GOP	27			7
result) 32 31 3/ 4/	result)	3	12	31	3/	1	4	1

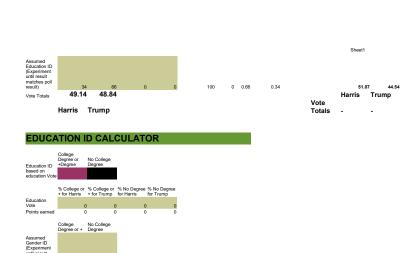
Harris Trump Vote Totals 44.9 50.3


### INFERRED GENDER ID CALCULATOR



### QUINNIPIAC EDUCATION ID CALCULATOR TO DETERMINE ADJUSTED POLL RESULT WHEN NON-WHITE EDUCATION ID IS LEFT OUT




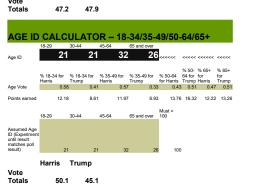


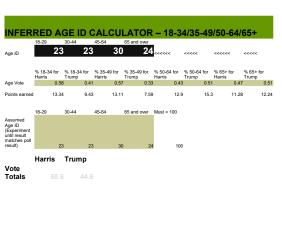


0

## 39.56 43 2.55 1.9 4.08 3.04 0 Points earned Assumed Racial ID White Black 86 Harris Trump Black other n/a 36 5 8 n/a – did not provide racial 47.9 data Totals







INFERRED RACIAL DEMOS CALCULATOR

