# Visit FreedomWindow.net Freedom from biased polls


Marquette, WI, 10/16-10/24

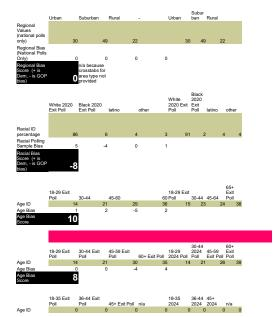
Poll Bias Score = 90 toward Dems, definite bias, will adjust. Far too many women, college degrees, black ID and pro-Harris age groups.

## **POLL BIAS CACLULATOR**

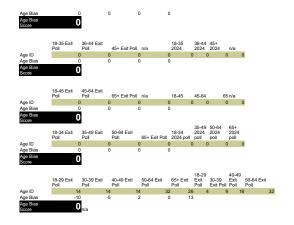


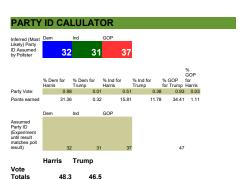
Understanding the Overall POII Bias Score – A perfect bias score as compared to the 2020 ext polls equite a Value. A positive score equite a Demorarbic bias. A negative score equals a Republican bias. The higher the value of the number, the worse the bias. I will adjust polls with this score in mind. Usually the adjustment is straightforward in that I can apply the proper party ID, gender ID, education ID to the party votes provided in the cross state. Sometimes posities in late the party ID, gender ID or education ID, but have methods of inferring those. The calculators for inferring these party ID values can be found below Regional bias usually carrie builtered. although if they provide how each region votes they





Ch--44






# | Cander ID | Solution | Solution

### QUINNIPIAC EDUCATION ID CALCULATOR TO DETERMINE ADJUSTED POLL RESULT WHEN NON-WHITE EDUCATION ID IS LEFT OUT






Harris Trump

Education ID + based on education Vote

### INFERRED GENDER ID CALCULATOR

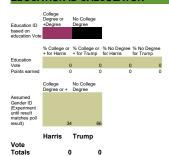


### QUINNIPIAC EDUCATION ID CALCULATOR TO DETERMINE ADJUSTED POLL RESULT WHEN NON-WHITE EDUCATION ID IS LEFT OUT




49.14 48. Harris Trump Vote Totals - -


### EDUCATION ID CALCULATOR



### RACIAL DEMOS CALCULATOR



### AGE ID CALCULATOR, 18-29/30-44/45-64/65+



Vote Totals 47.2 47.9


### AGE ID CALCULATOR - 18-34/35-49/50-64/65+



Vote Totals 45.7 49.

0 0 n/a

# AGE ID CALCULATOR - 18-29/30-39/40-49/50-64/65+



# 

INFERRED RACIAL DEMOS CALCULATOR

### INFERRED AGE ID CALCULATOR - 18-34/35-49/50-64/65+



Vote Totals - -

