

Visit FreedomWindow.net Freedom from biased polls

Fox News, NC, Late OCT
Poll Bias Score = -1, no bias. Included in my average.

POLL BIAS CACLULATOR



Understanding the Overall Poll Bias Score – A perfect bias score as compared to the 2020 exit polls equals a 0 value. A positive score equals a Democratic bias. A negative score equals a Republican bias. The higher the value of the number, the worse the bias. I will adjust polls with this score in mind. Usually the adjustment is straightforward in that I can apply the proper party ID, gender ID, education ID to the party voltes provided in the cross tabs. Sometimes polisters hide the party ID, gender ID or education ID, but I have methods of inferring those. The calculators for inferring these party ID values can be found below. Regional bias usually can't be inferred, although if they provide how each region voltes they can.

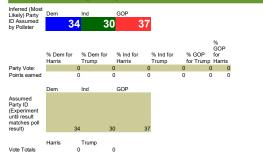


Age Bias 0
Age Bias 0


Age Bias Age Bias Score

Below are the inferred values for Ids not provided, inferred from the ID vote

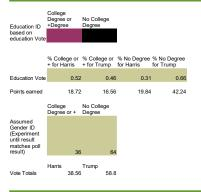




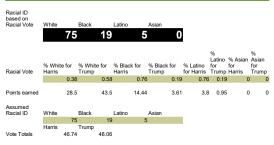
GENDER ID CALCULATOR



EDUCATION ID CALCULATOR



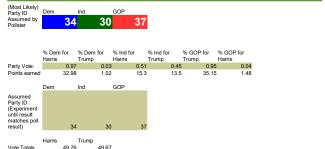
RACIAL DEMOS CALCULATOR



AGE ID CALCULATOR



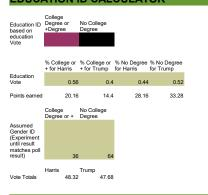
PARTY ID CALULATOR



GENDER ID CALCULATOR

Gender ID based on Gender Vote	Women	56	Men	44			
	% Wom Harris		Trump		% Men for Harris	% Men Trump	
Gender Vote		0.52		0.44	0.44		0.52
Points earned		29.12		24.64	19.36		22.88
	Women		Men				
Assumed Gender ID (Experiment until result matches poll result)		56		44			
Vote Totals	Harris		Trump				

EDUCATION ID CALCULATOR



RACIAL DEMOS CALCULATOR

