
Visit FreedomWindow.net Freedom from biased polls

WRAL-TV/Survey USA, NC, 10/23-10/26

Poll Bias Score = -40, insignificant bias. ID quantities are inferred. Too few women/many men plus disproportionately pro-Trump age groups, sufficiently offset by too few white ID. Sample is sufficiently balanced, included in my average.


POLL BIAS CACLULATOR



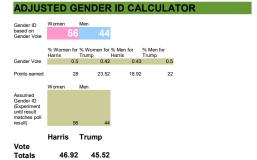


The calcuators below calculate the adjusted vote using supplied sample ratios

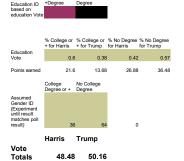
ADJUSTED PARTY ID CALULATOR




45.07 48.87



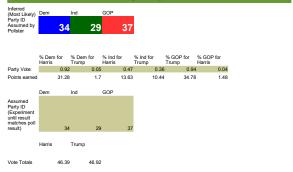
ADJUSTED EDUCATION ID CALCULATOR



INFERRED RACIAL DEMOS CALCULATOR



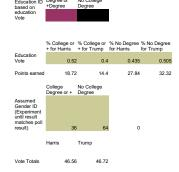
INFERRED PARTY ID CALULATOR



INFERRED GENDER ID CALCULATOR

based on Gender Vote	Women	Men 54	46			
	% Wome	en for % Won Trump		Harris	% Men for Trump	
Gender Vote		0.5	0.43	0.44		0.5
Points earned		27	23.22	20.24		23
	Women	Men				
Assumed Gender ID (Experiment until result matches poll result)		54	46			
	Harris	Trump				
Vote Totals		47.24	46.22			

INFERRED EDUCATION ID CALCULATOR



INFERRED RACIAL DEMOS CALCULATOR

