
Visit FreedomWindow.net Freedom from biased polls

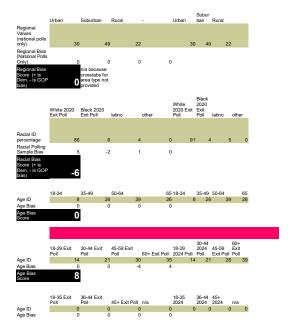
AmGreatness/TIPP, WI, 10/28-10/30
Poll Bias Score = -62 toward the GOP,
definite bias, will adjust. Too many men and
white ID.


POLL BIAS CACLULATOR

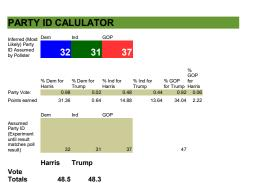


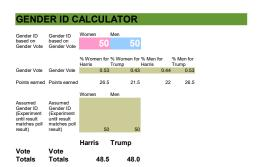
Understandards no Verall POLI bias Score — A perfect bus score as compared to the 2Us voit polis equal a Republican source some qual so bemocratic bias. A negative score qual so Republican bias. The highest the valve of the number where the bias. Had adult polis with his score in mind. Sussay the adjustment is straightforward in that I can apply the proper party ID, gender ID, education ID to the party provided in the cross you be provided in the cross Sometime provided in the cross Sometime provided in the cross Angular bias can be found that the contraction of the contraction of the contraction of Regional bias such calculations for inferting these party ID values can be found televior. Regional bias such can be inferred, although if they provide how each region voles they












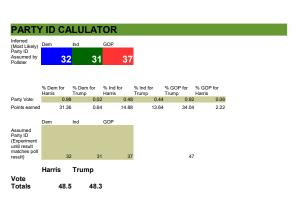


QUINNIPIAC EDUCATION ID CALCULATOR TO DETERMINE ADJUSTED POLL RESULT WHEN NON-WHITE EDUCATION ID IS LEFT OUT





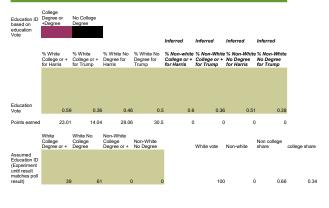




INFERRED GENDER ID CALCULATOR

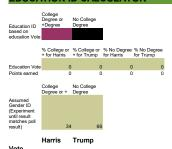
| Gender ID based on Gender Vote | Women | Men | | | | |
|--|----------------------|---------|-------------------|-------|--------------------|--|
| | 48 | 3 | 52 | | | |
| | % Women fo Harris | r % Wom | en for % N Har | | % Men for Trump | |
| Gender Vote | 0.5 | 3 | 0.43 | 0.44 | 0.53 | |
| Points earned | 25.4 | 4 | 20.64 | 22.88 | 27.56 | |
| | Women | Men | | | | |
| Assumed Gender ID (Experiment until result matches poll result) | 41 | В | 52 | | | |
| Harris Trump | | | | | | |
| Vote | | | | | | |
| Totals | 48.3 | 3 . | 48.2 | | | |

QUINNIPIAC EDUCATION ID CALCULATOR TO DETERMINE ADJUSTED POLL RESULT WHEN NON-WHITE EDUCATION ID IS LEFT OUT




| | 51. | 07 44. |
|-------|--------|--------|
| | Harris | Trump |
| ote | | |
| otals | | |

EDUCATION ID CALCULATOR



RACIAL DEMOS CALCULATOR

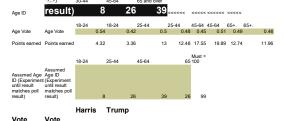


AGE ID CALCULATOR, 18-29/30-44/45-64/65+



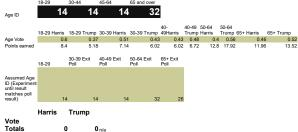
Vote
Totals 47.2 47.9

AGE ID CALCULATOR - 18-34/35-49/50-64/65+




Totals Totals 47.6 47.7

AGE ID CALCULATOR - 18-29/30-39/40-49/50-64/65+



FIVE CATEGORIES TO TWO – EDUCATION ID CALCULATOR 18-29 30-44 45-84 85 and over

INFERRED RACIAL DEMOS CALCULATOR



INFERRED AGE ID CALCULATOR - 18-34/35-49/50-64/65+



Vote Totals 47.6 47.6

