Visit FreedomWindow.net Freedom from biased polls


Marist, Wisconsin, Late OCT


Poll Bias Score = 77 to Dems, definite bias, will adjust. Too many Dems, too few white ID, disproportinately pro-Harris age groups. Not offset by too few college degrees. Will adjust.


POLL BIAS CACLULATOR



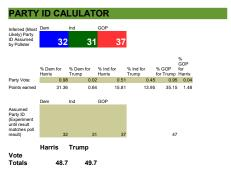
Understanding the Coveral Pol Blas Score - A perfect bias score as compared to the 2020 ceptals a Republican bias. The higher the value of the number, the worse the bias I will adjust polis with this score in mind. Usually the adjustment is straightforward in that I can adjust polis with this score in mind. Usually the adjustment is straightforward in that I can adjust polis with the score in mind. Usually the adjustment is straightforward in that I can adjust the property of the score in the score of the score in the score in the score in the score of of Inferring Bose. The calculators for inferring these party ID values can be found below. Regional bias usually can be inferred, although if they provide how each region votes they







O_{n/a}








QUINNIPIAC EDUCATION ID CALCULATOR TO DETERMINE ADJUSTED POLL RESULT WHEN NON-WHITE EDUCATION ID IS LEFT OUT







EDUCATION ID CALCULATOR

College Degree or No College Education ID +Degree Degree

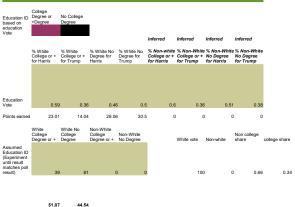
Education ID based on education Vote




INFERRED GENDER ID CALCULATOR




QUINNIPIAC EDUCATION ID CALCULATOR TO DETERMINE ADJUSTED POLL RESULT WHEN NON-WHITE EDUCATION ID IS LEFT OUT




51.07 44.5 Harris Trump ote otals - -



RACIAL DEMOS CALCULATOR





AGE ID CALCULATOR - 18-34/35-49/50-64/65+

50.9 47.5


Totals





Harris Trump

AGE ID CALCULATOR - 18-29/30-39/40-49/50-



INFERRED RACIAL DEMOS CALCULATOR % White for Harris % White for Trump % Black for Harris % Other for Trump % Other for Harris % Other for Trump n/a 0.46 0.5 0.7 0.28 0.7 0.28 Harris Trump n/a – did not provide racial 48.2 48.0 data

INFERRED AGE ID CALCULATOR - 18-34/35-49/50-64/65+ 8 26 39 26 18-24 18-24 25-44 25-44 45-64 45-64 65+. 65+. Age Vote 0.54 0.42 0.5 0.48 0.45 0.51 0.49 0.46 Points earned 4.32 3.36 13 12.48 17.55 19.89 12.74 11.96 65 Must = 100

Harris Trump

Vote

