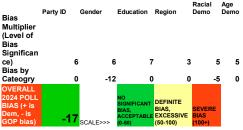
Visit FreedomWindow.net Freedom from biased polls

MNS/Mitchell, MI, 10/29-11/2

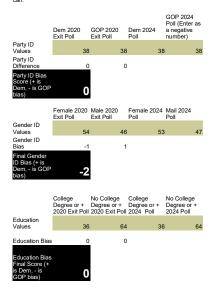
Poll Bias Score = -17, insignificant bias, included in my average.

POLL BIAS CACLULATOR

POLL BIAS CACLULATOR




Understanding the Overall Poll Bias Score - A perfect bias score as compared to the 2020 exit polls equals a 0 value. A positive score equals a Democratic bias. A negative score equals a Republican bias. The higher the value of the number, the worse the bias. I will adjust polls with this score in mind. Usually the adjustment is straightforward in that I can apply the proper party ID, gender ID, education ID to the party votes provided in the cross tabs. Sometimes pollsters hide the party ID, gender ID or education ID, but I have methods of inferring those. The calculators for inferring those party ID values can be found below. Regional bias usually can't be inferred, although if they provide how each region votes they can.



	Urban	Suburban	Rural		Urban	Subur	Rural	
Regional Values (national polls only)	2	1	58	21	2	21 5	8 2	:1
Regional Bias (National Polls Only))	0	0	0			
Regional Bias Score (+ is Dem, - is GOP bias)	C	n/a						
	White 2020 Exit Poll	Black 2020 Exit Poll) latino	other	White 2020 Exi Poll	Black 2020 t Exit Poll	latino	other

Sheet1



<<<<< <<<<

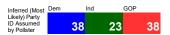
FINAL ADJUSTED VOTE - RESULT AFTER CORRECTING FOR EXTREME ID BIAS.

HARRIS TRUMP

<<<<<<<<<<

The calcuators below calculate the adjusted vote using inferred

PARTY ID CALULATOR



	% Dem for Harris	% Dem for Trump	% Ind for Harris		% GOP for Trump	GOP for Harris
Party Vote:	0.92	0.04	0.46	0.42	0.96	0.03
Points earned	34.96	1.52	10.58	9.66	36.48	1.14

Harris Trump

Vote Totals 45.5 47.7

GENDER ID CALCULATOR

Gender ID based on Gender Vote	Women 54	Men 46	5	
	% Women for Harris	or % Women fo	r % Men for Harris	% Men for Trump
Gender Vote	0.5	7 0.3	8 0.3	7 0.57
Points earned	30.7	8 20.5	2 17.0	2 26.22
	Women	Men		
Assumed Gender ID				


Gender ID
(Experiment
until result
matches poll
result)

54

Harris Trump

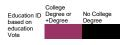
Vote Totals 47.8 46.7

EDUCATION ID CALCULATOR



			% No Degree for Harris	% No Degree for Trump
Education Vote	0.52	0.43	0.44	0.498
Points earned	18 72	15.48	28 16	31.872

INFERRED EDUCATION ID CALCULATOR



		% College or + for Trump		% No Degree for Trump
Education Vote	0.58	0.4	0.36	0.61
Points earned	31.9	22	16.2	27.45