
Visit FreedomWindow.net Freedom from biased polls

AtlasIntel, NC, 11/1-11/2

Poll Bias Score = 160 to Dems, severe bias. Bias summary in lines 9-11. Included in the average. After adjustment, Harris 46.7 to Trump 50.2.


POLL BIAS CACLULATOR




Understanding the Overall Poll Bias Score – A perfect bias score as compared to the 2020 ext polise equals a 0 value, A positive score equals a Democratic bias. A negative score equals a Republican bias. The higher the value of the number, the worse the bias. I will adjust polls with this score in mind. Usually the adjustment is straightforward in that I can apply the proper party 10, gender 10, education 10 to the party votes provided in the cross tabs. Sometimes polisters hide the party 10, gender 10 or declusation 10, but have methods of inferring those. The calculators for inferring these party 10 values can be found below. Regional bias usually can't be inferred, although if they provide how each region votes they cran.

rotes any can.	Dem 2020 Exit Poll	GOP 2020 Exit Poll	Dem 2024 Poll	GOP 2024 Poll (Enter a negative number)	as	Ind					
Party ID /alues	34	, 3	7 3	3	34						
Party ID Difference			3								
Party ID Bias Score (+ is Dem, - is GOP bias)	2										
	Female 2020 Exit Poll	Male 2020 Exit Poll	Female 2024 Poll	Male 2024 Poll							
Sender ID /alues	56	5 4	4 5	3	45						
Sender ID Bias	-3	3	1								
inal Gender D Bias (+ is Dem, - is GOP ias)	-4	ļ									
	College Degree or + 2020 Exit Pol	No College Degree or + I 2020 Exit Po	College Degree or +	No College Degree or 2024 Exit I (Enter as a negative Il number)	+ Poll						
ducation /alues	36				42						
ducation Bias	22	2 -2	2								
ducation Bias inal Score (+ Dem, - is SOP bias)	44					North-	South	Midwes	t West		
	Northeast 2020 Exit Pol	South 2020 Exit Poll	Midwest 202 Exit Poll	0 West 2020 Exit Poll	1	east 2024 Poll	2024 Poll	2024 Poll	2024 Poll		
Regional /alues national polls nly)											
Regional Bias National Polls Only)	(0	0	0						
Regional Bias Score (+ is Dem, - is GOP ias)	O		U	U	Ü						
	White 2020 Exit Poll	Black 2020 Exit Poll	latin	other	-	White 2024 Exit Poll	Black 2024 Exit Poll	latin	other	-	
Racial ID percentage	65	5 2	3	5	7	0 7:	3 16		6	5	
Racial Polling Sample Bias Racial Bias Score (+ is SOP, - is Dem pias)	-15	3 3	7	1	-2	0					





PARTY ID CALULATOR



	% Dem for Harris	% Dem	for	% Ind for Harris	% Ind for Trump	% GOP for Trump	% GOP for Harris
Party Vote:	0.94	13	0.041	0.447	0.49	4 0.961	0.03
Points earned	32.06	12	1.394	12.516	13.83	2 36.518	1.14
	Dem	Ind		GOP			
Assumed							

Assumed
Party ID
(Experiment
until result
matches poil
result)

Harris Trump

Vote Totals 45.7 51.7

GENDER ID CALCULATOR



EDUCATION ID CALCULATOR

College
Degree or No College
Education ID +Degree Degree

inferred calculators

PARTY ID CALULATOR

Inferred (Most Likely)	Dem		Ind		GOP	
Party ID Assumed by Pollster		37		29		34

	% Dem for Harris	% Dem for Trump	% Ind for Harris	% Ind for Trump	% GOP for Trump	% GOP for Harris
Party Vote:	0.86	66 0.0	93 0.44	8 0.518	0.90	0.069
Points earned	32.04	12 3.4	41 12.99	2 15.022	30.70	2.346
	Dem	Ind	GOP			
Assumed Party ID (Experiment until result matches poll result)	:	37	29 3	4 100		
	Harris	Trump				

Vote Totals 47.4 49.2

GENDER ID CALCULATOR



EDUCATION ID CALCULATOR

College
Education ID Degree or No College
based on +Degree Degree

