

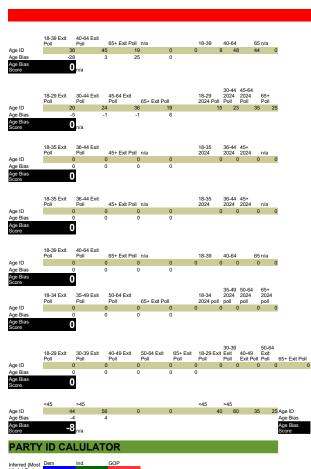
# Visit FreedomWindow.net Freedom from biased polls


Insider Advantage, PA, 11/1-11/2 Poll Bias Score = -95 toward GOP, definite bias. Bias summary on lines 9-11. After adjustment, Harris 48.6 to Trump 48.4

## **POLL BIAS CACLULATOR**










Party Vote:	% Dem for Harris	% Dem for Trump	% Ind f Harris 75	or 0.496	% Ind for Trump		% GOP for Trump	% GOP for Harris 0.085
Points earned	35.7	6	3	9.424	. 8	.854	37.146	3.485
	Dem	Ind	GOP					
Assumed Party ID (Experiment until result matches poll result)	4	0	19	41		100		
	Harris	Trump						

Vote Totals 48.7 49.0

#### GENDER ID CALCULATOR



#### **EDUCATION ID CALCULATOR**

48.4 49.1




Totals

% College or % College or % No Degree % No Degree + for Harris + for Trump for Harris for Trump

#### inferred calculators

#### PARTY ID CALULATOR



	% Dem for Harris	% Dem f Trump	or % Ind for Harris		% Ind for Trump	% GOP for Trump	% GOP for Harris
Party Vote:	0.894	1 (	0.075	0.496	0.466	0.906	0.085
Points earned	35.76	3	3	8.928	8.388	38.052	3.57
	Dem	Ind	GOP				
Assumed Party ID (Experiment until result matches poll result)	40	)	18	42	100		
	Harris	Trum	D				

Vote Totals 48.3 49.4


### GENDER ID CALCULATOR



#### EDUCATION ID CALCULATOR




% College or % College or % No Degree % No Degree + for Harris + for Trump for Harris for Trump



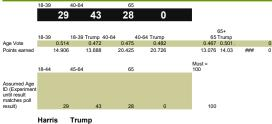
RACIAL DEMOS CALCULATOR

Racial ID based on Racial Vote	White	Black	Latino	Asian						
	81	11		5	2					
Racial Vote	% White for Harris	% White for Trump	% Black for Harris	or % Black Trump	for	latin		latin	other	other
	0.464	0.525	0.	749	0.204 .		0.473	0.478	0.323	0.483
Points earned	37.584	42.525	8.	.239	2.244		2.365	2.39	0.646	0.966
Assumed Racial ID	White	Black	Latino	other	-					
	81	11		5	2	0	99			

Totals 48.8 48.1



AGE ID CALCULATOR - 18-34/35-49/50-64/65+



Vote Totals 48.4 48.4

Adjusted result

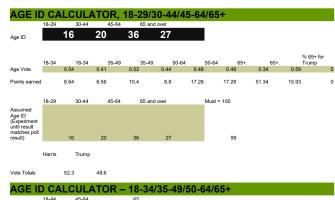
Harris Trump
averaged all bold totals directly
48.6 48.7 above


ADJUSTED POLL BIAS CACLULATOR – New Score is 10, or no bias

RACIAL DEMOS CALCULATOR

			_							
Racial ID based on										
Racial Vote	White	Black	Latino	Asian						
	83	9		ô	2					
Racial Vote	% White for Harris	% White for Trump	% Black for Harris	% Black	k for	latin	latin	other	other	
	0.464	0.525	5 0.74	9	0.204.		0.473	0.478	0.323	0.483
Points earned	38.512	43.575	5 6.74	1	1.836		2.838	2.868	0.646	0.966
Assumed Racial ID	White	Black	Latino	other	_					
	83			6	2	0	100			
	-			-	_	_				
Vote										

Totals 48.7 49.2





Vote Totals 47.9 48.6