

Visit FreedomWindow.net Freedom from biased polls


Muhlenberg College, PA, 10/27-10/30 Poll Bias Score = 86 toward Dems, definite bias. Bias summary on lines 9-11. After adjustment, Harris 48.2 to Trump 47.6.

POLL BIAS CACLULATOR



equals a 0 valubias. The high Usually the adjuing to the party veducation ID, b can be found b votes they can.	e. A positive s er the value of ustment is stra rotes provided ut I have meth elow. Regiona	core equals a the number, t ightforward in in the cross t ods of inferrin	Democratic bi he worse the b that I can appl abs. Sometime g those. The o	as. A negat ias. I will ad y the proper as polisters it alculators for	party ID, gend nide the party I or inferring thes	Is a Repub this score in er ID, educ D, gender I se party ID	lican n mind. ation D or values		
	Dem 2020 Exit Poll	GOP 2020 Exit Poll	Dem 2024 Poll	GOP 2024 Poll (Enter a negative number)	as	Ind			
Party ID Values	40	4	1 4	5	46				
Party ID Difference	5		5						
Party ID Bias Score (+ is Dem, - is GOP bias)	0								
	Female 2020 Exit Poll	Male 2020 Exit Poll	Female 2024 Poll	Male 2024 Poll					
Gender ID Values	53	4	7 5)	49				
Gender ID Bias Final Gender ID Bias (+ is Dem, - is GOP bias)	-3 -5		2						
Education	College Degree or + 2020 Exit Poll	No College Degree or + 2020 Exit Po	College Degree or + Il 2024 Exit Pol	No College Degree or 2024 Exit I (Enter as a negative I number)	+ Poll	ı			
Values	40	6	0 3	3	62				
Education Bias Final Score (+ is Dem, - is GOP bias)	-4.	n/a South 2020	Midwest 202) West 2020	1	North- east 2024	2024	Midwest 2024	2024
Regional Values (national polls only) Regional Bias	2020 Exit Poll	Exit Poll	Exit Poll	Exit Poll		Poll	Poll	Poll	Poll
(National Polls Only) Regional Bias Score (+ is Dem, - is GOP bias)	0	n/a	0)	0				
Pasial ID	White 2020 Exit Poll	Black 2020 Exit Poll	latin	other		White 2024 Exit Poll	Black 2024 Exit Poll	latin	othe
Racial ID percentage	81	1	1 :	5	2 0	75	5 10) :	7
Racial Polling Sample Bias Racial Bias Score (+ is GOP, - is Dem bias)	-6 14	-	1 :	2	7 0				
Age ID	18-29 Exit Poll	30-44 Exit Poll	45-64 Exit Poll 3 3	65+ Exit P	oll 28	18-29 2024 Poll 15	Poll	2024 Poll	65+ Poll
Age Bias Age Bias Score	14		4 =		2				





	% Dem for Harris	Trum) Harris	Tr	Ind for ump	% GOP for Trump	
Party Vote:	(0.95	0.03	0.38	0.5	0.89	0.07
Points earned		38	1.2	7.22	9.5	36.49	2.87
	Dem	Ind	GOP				
Assumed Party ID (Experiment until result matches poll result)		40	19	41			
	Harris	Tru	mp				
Vote							

GENDER ID CALCULATOR

48.1 47.2

Totals



EDUCATION ID CALCULATOR

Education ID	College Degree or +Degree	No College Degree	
based on education Vote			

inferred calculators

PARTY ID CALULATOR

Inferred (Most Likely)	Dem		nd	GOP	
Party ID Assumed by Pollster		35	30		35

	% Dem for Harris	% Dem for Trump		% Ind for Trump		% GOP for Harris
Party Vote:	0.878	0.074	0.455	0.478	0.909	0.086
Points earned	30.73	2.59	13.65	14.34	31.815	3.01
	Dem	Ind	GOP			
Assumed Party ID (Experiment until result matches poll						
result)	35	30	35	100		
	Harris	Trump				
Vote Totals	47.4	48.7				

GENDER ID CALCULATOR



EDUCATION ID CALCULATOR

Education ID based on	College Degree or +Degree	No College Degree
education Vote		

