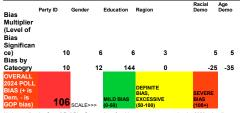
Visit FreedomWindow.net Freedom from biased polls

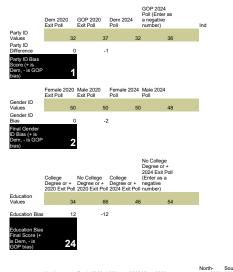
AtlasIntel, WI, 11/3-11/4

Poll Bias Score = 106 to Dems, severe bias, will adjust. Bias summary in lines 9-11.

POLL BIAS CACLULATOR





Understanding the Overal Poll Bias Score – A perfect bias score as compared to the 2020 exit polis equals a 10 value, A positive score equals a Democratic bias. A negative score equals a Republican bias. The higher the value of the number, the worse the bias. I will adjust polis with this score in mind. Usually the adjustment is straightforward in that I can apply the proper party ID, gender ID, deducation ID to the party votes provided in the cross tabs. Sometimes polisters hide the party ID, gender ID or deducation ID, but I have methods of inferring those. The calculators for inferring these party ID values can be found below. Regional bias usually can't be inferred, although if they provide how each region votes they can.



	Northeast 2020 Exit Pol	South 2020 Exit Poll	Midwest 202 Exit Poll	20 West 2020 Exit Poll		east 202 Poll	4 2024 Poll	2024 Poll	2024 Poll
Regional Values (national polls only)									
Regional Bias (National Polls Only) Regional Bias	()	0	0	0				
Score (+ is Dem, - is GOP bias)	0	n/a							
	White 2020 Exit Poll	Black 2020 Exit Poll	latin	other	_	White 2024 Ex Poll	Black 2024 t Exit Poll	latin	other
Racial ID percentage	86	3	6	4	3	0	39	3	4
Racial Polling Sample Bias	3	3	-3	0	1	0			
Racial Bias Score (+ is GOP, - is Dem bias)	-5								
							30-44	45-64	

	18-29 Exit Poll	30-44 Exit Poll	45-64 Exit Poll		+ Exit Poll	18-29 2024 F	20	24	45-64 2024 Poll	65+ Poll	
Age ID	1	14	21	39	26		14	22		32	28
Age Bias		0	1	-7	2						
Age Bias		7									





	% Den Harris		% Dem Trump		% Ind Harris		% Ind fo		% GOP for Trump	
Party Vote:		0.972		0.019		0.486		0.446	0.944	0.041
Points earned		31.104		0.608		15.066		13.826	34.928	1.517
	Dem		Ind		GOP					
Assumed Party ID (Experiment until result matches poll result)		32		31		37				
,										
	Harr	is	Trun	ın						

Vote

47.7 49.4 Totals

GENDER ID CALCULATOR



EDUCATION ID CALCULATOR

Education ID	Degree or +Degree	No College Degree
based on education Vote		

inferred calculators

PARTY ID CALULATOR

(Most Likely)	Dem	1	nd	GOP
Party ID Assumed by Pollster		37	29	34

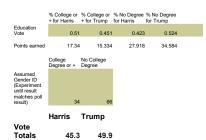
	% Dem for Harris	% Dem for Trump		% Ind for Trump		% GOP for Harris
Party Vote:	0.866	0.09	3 0.448	0.518	0.903	0.069
Points earned	32.042	3.44	1 12.992	15.022	30.702	2.346
	Dem	Ind	GOP			
Assumed Party ID (Experiment until result matches poll						
result)	37	2	9 34	100		
	Harris	Trump				
Vote Totals	47.4	49.2	2			

GENDER ID CALCULATOR



EDUCATION ID CALCULATOR

Education ID based on	College Degree or +Degree	No College Degree
education Vote		



RACIAL DEMOS CALCULATOR

45.9 48.8

47.7 49.2

40-64

Totals

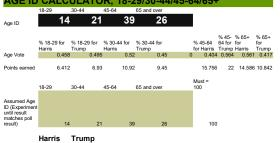
Vote Totals - -

is 10, or no bias

86 6 4

Racial Vote	% Whit	Tr	rump	% Black for Harris	% Black for		latin		atin	Harris	for Trump o		other	Racial Vote	% Whit	Т	% White f
		0.46	0.502	. 0.	4	0.6	0	0.76	0.24	0.471	0.529	0.	516	0.394		0.399	0
Points earned		39.56	43.172	2.	4	3.6		3.04	0.96	0.942	1.058		0	0 Points earned		27.93	4
Assumed Racial ID	White	ВІ	lack	Latino	Asian	other								Assumed Racial ID	White	Е	Black
		86	6		4	1	2									70	
Vote														Vote			

AGE ID CALCULATOR, 18-29/30-44/45-64/65+



AGE ID CALCULATOR - 18-34/35-49/50-64/65+

		37	45	19	0			
	18-39	18-39	Trump 40-64	40-	-64 Trump	65+ 65 Trump		
Age Vote		0.497	0.439	0.492	0.475	0.457 0.509	0	0
Points earned		18.389	16.243	22.14	21.375	8.683 9.671	0	0
	18-39	40-64	65+.			Must = 100		
Assumed Age ID (Experiment until result matches poll result)	t	37	45	19	0	101		
	Harr	is Trui	mp					

Harris Trump averaged all bold totals directly 46.9 49.4 above ADJUSTED POLL BIAS CACLULATOR - New Score Sheet1 % College or % College or % No Degree % No Degree + for Harris + for Trump for Harris for Trump Education Vote 0.54 0.42 0.4 0.5 Points earned 20.52 15.96 24.8 College No College Degree or + Degree Harris Trump Vote 45.3 47.0 Totals

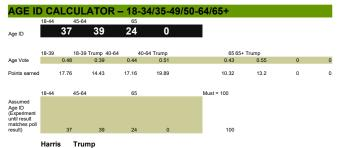
RACIAL DEMOS CALCULATOR

47.3 49.1

70 18 5 7

ır	Racial Vote	% White	e for	% Whit		% Blaci Harris	k for	% Black	k for	latin	latin	other	other	
	0.394		0.399		0.575		0.779		0.193.		0.437	0.426	0.448	0.469
	0 Points earned		27.93		40.25		14.022		3.474		2.185	2.13	3.136	3.283
	Assumed Racial ID	White		Black		Latino		other		0	400			
			70		18		5	1	7	0	100			

	18-29	30-44	45-64	65 and	over				
ge ID		16	20	36	27				
	18-34	18-34	35-49	35-49	50-64	50-64	65+	65+	% 65+ for Trump
ge Vote	10 04	0.54	0.41	0.52	0.44	0.48	0.48	0.34	0.59
oints earned		8.64	6.56	10.4	8.8	17.28	17.28	51.34	15.93
ssumed ge ID Experiment ntil result natches poll esult)	18-29	30-44	45-64	65 and	over 27	Must	99		
	Harris	Trump							



45.2 47.5 Totals